Advanced Care Paramedic

Medical Directives

ALS DCS VA 61



Airway/ Breathing

Cardiac/ Circulation

Level of Consciousness

Pain/ Sedation/ Nausea

Procedural

CBRNE & Special Event

Certification Standard

References

Destination Guidelines



The Emergency Health Services Branch of the Ministry of Health and Long Term Care Version 4.6.1 of the Advanced Life Support Patient Care Standards (ALS PCS) will now be the standard of care. These standards and guidelines include significant advances to the paramedic scope of practice since they were last published.

Regional Paramedic Program For Eastern Ontario (RPPEO)

Ottawa Location:

2475 Don Reid Drive – Room C130 Ottawa, Ontario, K1H 1E2 Phone 1-866-587-7736 x1 Local 613-737-7228 Fax 613-737-1028

Kingston Location:

1471 John Counter Blvd, Suite 400 Kingston, Ontario, K7M 8S8 Phone 1-866-587-7736 x1 Local 613-737-7228

© 2019 by the RPPEO



Note: This Paramedic guide contains content from the Ministry of Health and Long Term Care Advanced Life Support Patient Care Standards, version 4.6.1 dated October 23, 2019.

To access the full document please refer to http://www.rppeo.ca

This material has been prepared and developed by the Centre for Paramedic Education and Research (CPER). Reproduction of any part of this material, written or electronic, in any form, without the written consent of CPER and RPPEO is forbidden.

Table of Contents

3 Introduction

18 Airway/Breathing Medical Directives

- 19 Orotracheal Intubation
- 22 Nasotracheal Intubation
- 25 Supraglottic Airway
- 27 Bronchoconstriction
- 31 Moderate to Severe Allergic Reaction
- 33 Croup
- 35 Tension Pneumothorax
- 36 Continuous Positive Airway Pressure (CPAP)
- 38 Endotracheal and Tracheostomy Suctioning
- 41 Emergency Tracheostomy Tube Reinsertion

46 Cardiac/Circulation Medical Directives

- 47 Medical Cardiac Arrest
- 54 Trauma Cardiac Arrest
- 58 Hypothermia Cardiac Arrest
- 60 Foreign Body Airway Obstruction Cardiac Arrest
- 63 Neonatal Resuscitation
- 66 Return of Spontaneous Circulation (ROSC)
- 69 Cardiac Ischemia
- 72 Acute Cardiogenic Pulmonary Edema
- 74 Cardiogenic Shock
- 76 Symptomatic Bradycardia
- 79 Tachydysrhythmia
- 82 Hyperkalemia
- 85 Intravenous and Fluid Therapy
- 87 Adult Intraosseous
- 88 Pediatric Intraosseous
- 89 CVAD Access

92 Level of Consciousness Medical Directives

- 93 Hypoglycemia
- 96 Seizure
- 98 Opioid Toxicity
- 100 Suspected Adrenal Crisis

104 Pain/Sedation/Nausea Medical Directives

- 105 Analgesia
- 113 Procedural Sedation
- 115 Combative Patient
- 117 Nausea/Vomiting

122 Procedural Medical Directives

- 123 Electronic Control Device Probe Removal
- 125 Home Dialysis Emergency Disconnect
- 132 Emergency Childbirth

134 CBRNE & Special Event 135 Headache - Special Event

- 137 Minor Abrasion Special
- 139 Minor Allergic Reaction -
- Special Event

 141 Musculoskeletal Pain -
- Special Event 143 Adult Nerve Agent
- Exposure CBRNE
- 147 Cyanide Exposure -CBRNE
- 150 Hydrofluoric Acid Exposure - CBRNE
- 152 Pediatric Nerve Agent Exposure - CBRNE
- 157 Symptomatic Riot Agent Exposure - CBRNE

162 Certification Standard

173 PPRC Letter Example

176 References

- 177 Anticoagulation
- 178 12-Lead Placement
- 179 12-Lead Assoc./Reciprocal
- 180 Axis Deviation
- 181 Left Bundle Branch Block
- 182 Right Bundle Branch Block
- 183 Benign Early Repolarization (BER)
- 184 Pericarditis
- Left Ventricular Hypertrophy
- 186 Excited Delirium (ExD)

188 Destination Guidelines

- 189 Field Trauma Triage Standards
- 193 Air Ambulance Utilization Standard
- 197 Paramedic Prompt Card for Acute Stroke Protocol
- 198 STEMI Prompt Card
- 199 Paramedic Sepsis Notification Prompt Card
- 200 SBARR Patch

Introduction

ADVANCED LIFE SUPPORT PATIENT CARE STANDARDS

Airway/ Breath.

Cardiac/ Circula.

LOC

Pain/ Sed./ Nausea

Proced.

CBRNE & Special Event

Cert. Standard

References

Destinat. Guide.

Levels of Paramedics

In Ontario, there are 3 levels of qualification for paramedics which lead to Certification as a: Primary Care Paramedic (PCP), Advanced Care Paramedic (ACP), and Critical Care Paramedic (CCP). The qualification for each are set out in Ontario Regulation 257/00 made under the *Ambulance Act*, RSO 1990, c A-19. The qualifications for each include a requirement that the paramedic be authorized by a Medical Director of a Regional Base Hospital (RBH) to perform the controlled acts set out in Schedules 1, 2 and 3 to O. Reg 257/00.

A paramedic may be authorized by the Medical Director to perform controlled acts from the Schedule immediately above their Certification. In this circumstance, the paramedic is required to perform the controlled act to a specific standard as set out in the Advanced Life Support Patient Care Standards (ALS PCS). All advanced medical procedures that are not listed as controlled acts in Schedules 1, 2 and 3, shall also be performed as set out in the ALS PCS

Purpose of Standards

The ALS PCS reflects current practices for paramedics in Ontario and provides benchmarks for paramedic performance. It also communicates the standards of practice and care by paramedics in Ontario to paramedics, patients, other disciplines and the public in general.

Format of the Advanced Life Support Patient Care Standards

This document is comprised of a Preamble section and six (6) appendices: Appendix 1 – PCP Core Medical Directives; Appendix 2 – ACP Core Medical Directives; Appendix 3 – PCP Auxiliary Medical Directives; Appendix 4 – ACP Auxiliary Medical Directives; Appendix 5 – Chemical Exposure Medical Directives; and Appendix 6 – Certification Standard. Critical Care Paramedics and Advanced/Primary Care Flight Paramedics will perform controlled acts in accordance with the Base Hospital (BH) Medical Directives issued by the ORNGE Base Hospital Physician (BHP).

Use of the Medical Directives by Paramedics

These Medical Directives apply to paramedics who are authorized by a RBH Medical Director to provide patient care. Delegation of controlled acts in the ALS PCS to paramedics falls under the exclusive oversight of the RBH Programs.

General Structure of a Medical Directive

All Medical Directives follow the same format and are comprised of the following sections:

Indications: The general medical complaint or problem to which

the Medical Directive applies.

Conditions: Clinical parameters that must be present for a

procedure to be performed or for a medication to be

administered.

Contraindications: Clinical parameters that if present, preclude the

performance of a procedure or the administration of a

medication.

Treatment: Description of the type of procedure to be performed

or the dosing of a medication.

Clinical

Considerations: Key clinical points that provide general guidance to

the proper performance of a procedure or the

administration of a medication.

All of these sections must be taken into account before and during the implementation of a Medical Directive.

Auxiliary Medical Directives

Additional ("Auxiliary") skills may be delegated through use of the Auxiliary Medical Directives. Delegation of Auxiliary Medical Directives by a RBH Medical Director to paramedics is optional and may be introduced after consultation and mutual agreement between the RBH and the certified ambulance service that employs the paramedic. Some PCP and ACP Medical Directives contain the phrase, "(if available and authorized)". This phrase qualifies the skill or procedure as optional (i.e. auxiliary) even if included in PCP or ACP Medical Directives.

Consent to Treatment in Non-Emergency Situations

Except in emergency circumstances described below, paramedics shall obtain consent prior to administering treatment. If a patient is incapable of consenting to the treatment being proposed by a paramedic, consent may be given or refused on their behalf by the patient's substitute decision-maker (SDM). Consent may be expressed or implied. Implied consent may be assumed where a person provides a physical indication that they consent to the

Intro

Airway/ Breath.

Cardiac/ Circula.

LOC

Pain/ Sed./ Nausea

Proced.

CBRNE & Special Event

Cert. Standard

References

Airway/ Breath.

Cardiac/ Circula.

LOC

Pain/ Sed./ Nausea

Proced.

CBRNE & Special Event

Cert. Standard

References

Destinat. Guide. treatment being proposed. For example, a patient who cannot speak but extends their hand to a paramedic after the paramedic indicates they are going to perform a simple procedure, such as a blood glucose determination, may be giving implied consent to the treatment.

The elements required for consent to treatment are:

- consent must be given by a person who is capable of giving consent with respect to treatment.
- consent must relate to the treatment,
- consent must be informed.
- b consent must be given voluntarily, and
- consent must not be obtained through misrepresentation or fraud.

Consent to treatment is informed if, before it is given to the person, they have:

- received the following information that a reasonable person in the same circumstances would require in order to make a decision about the treatment:
 - o the nature of the treatment.
 - the expected benefits of the treatment.
 - the material risks of the treatment.
 - the material side effects of the treatment.
 - alternative courses of action.
 - o the likely consequences of not having the treatment; and
- received responses to their request for additional information about those matters.

Valid consent requires that a person has the capacity to provide consent. A person is presumed to have the capacity to provide consent with respect to treatment and a paramedic may rely on that presumption unless the paramedic has reasonable grounds to believe that the person is capable with respect to the treatment. A paramedic must perform a capacity assessment if it is not reasonable in the circumstances to presume the person is capable of consenting to the treatment.

A patient is capable with respect to treatment if the patient is:

- Able to understand the information that is relevant to making a decision about the treatment or alternatives beings proposed; and
- Able to appreciate the reasonably foreseeable consequences of a decision or lack of decision with respect to treatment.

If a patient is incapable of consenting to a proposed treatment, and the paramedic is aware or is made aware that the person has a prior capable wish with respect to the proposed treatment, they must respect that wish (for example, if the person does not wish to be resuscitated and a DNR Confirmation form is presented to the paramedics).

Consent to Treatment in Emergency Situations

Where the person for whom the treatment is being proposed is apparently experiencing severe suffering or is at risk of sustaining serious bodily harm if the treatment is not administered promptly, it is considered to be an emergency.

For situations involving consent to treatment in emergency situations, a paramedic shall comply with the applicable directions contained in the *Basic Life Support Patient Care Standards* (BLS PCS).

Refusal of Treatment

If a patient refuses treatment, either in whole or in part, a paramedic shall comply with the applicable directions contained in the BLS PCS.

Comprehensive Care

While initiating and continuing treatment prescribed by these Medical Directives, a paramedic must ensure that the patient simultaneously receives care in accordance with the BLS PCS.

It is acknowledged that there may be circumstances and situations where complying with ALS PCS is not clinically justified, possible, or prudent (e.g. multiple crews on scene, trapped patient, extenuating circumstances, competing patient care priorities). When treatment deviates from the standards, a paramedic must document the care provided, including reasoning for deviating from the ALS PCS.

Airway/ Breath.

Cardiac/ Circula.

LOC

Pain/ Sed./ Nausea

Proced.

CBRNE & Special Event

Cert. Standard

References

Intravenous (IV) Access and Therapy by Primary Care Paramedics

There are 2 types of authorization for PCPs IV cannulation and therapy.

Airway/ Breath. "PCP Assist IV" authorizes a trained and certified PCP to cannulate a peripheral IV at the request and under the direct supervision of an ACP. The patient must require a peripheral IV in accordance with the indications listed in the Intravenous and Fluid Therapy Medical Directive - Auxiliary. The ACP will perform all IV therapy in accordance with the Intravenous and Fluid Administration Medical Directive once intravenous access is obtained. PCPs authorized in PCP Assist IV are not authorized to administer IV therapy.

Cardiac/ Circula.

"PCP Autonomous IV" is authorization for a PCP to independently cannulate an IV according to their training and certification under the Intravenous and Fluid Therapy Medical Directive – Auxiliary. PCPs authorized in PCP Autonomous IV are authorized to administer IV therapy according to applicable Medical Directives.

LOC

Authorization for each type shall meet the requirements established by the provincial Medical Advisory Committee.

Pain/ Sed./ Nausea

Home Medical Technology and Novel Medications

Proced.

As community care advances, new home medical technologies and novel medications are being introduced for home use by highly trained patients and caregivers. They are generally used by patients with complex medical histories who may require emergent interventions which are not described in, or aligned with, the BLS PCS or ALS PCS.

CBRNE & Special Event A "home medical technology" is an external or internal mechanical device prescribed by a member of a regulated health profession for the purpose of treating a medical condition.

Cert. Standard A "novel medication" is a self/caregiver-administered medication prescribed by a member of a regulated health profession that is required to treat patients with generally rare and unusually complex chronic medical conditions which are often end stage. The medication may be self/caregiver-administered by any route into any part of the body.

References

These can be encountered unexpectedly by paramedics without any prior knowledge that these technologies or medications are being used in the community. Paramedics may not be familiar with the use of these technologies or medications, even though they may be required to provide care.

Destinat.

In some cases, when Base Hospital Medical Directors are alerted to these devices, medications or care requirements, a local medical directive may be

issued to guide specific care for these patients. Such directives should be followed until further consideration by the Medical Advisory Committee.

A paramedic may assume patients or caregivers have knowledge about the technology or medication if they confirm that they were trained in its use and/or administration. A paramedic should advise the patient or caregiver to follow any specific steps or provide any advice about restarting/stopping the device or novel medication. A paramedic may only assist a patient within the authorized paramedic skill set.

When care requirements are uncertain, but the patient is stable, transport the patient. If the patient is unstable, consider patching to the BHP. Alternatively, consider contacting the responsible member of a regulated health profession (such as a physician).

A paramedic may follow written advice provided by their Base Hospital Medical Directors even if this advice is outside the conditions and contraindications of the BLS PCS and ALS PCS.

Patching

A paramedic should patch to the Base Hospital:

When a medical directive contains a mandatory provincial patch point;

OR

When a RBH introduces a mandatory BH patch point;

OR

 For situations that fall outside of these Medical Directives where the paramedic believes the patient may benefit from online medical direction that falls within the prescribed paramedic scope of practice;

OR

 There is uncertainty about the appropriateness of a medical directive, either in whole or in part.

In cases where a treatment option requires the prior authorization by the BHP (i.e. mandatory provincial patch point or mandatory BH patch point) AND the BHP cannot be reached despite reasonable attempts by the paramedic to establish contact, a paramedic may initiate the required treatment without the requisite online authorization if the patient is in severe distress and, in the paramedic's opinion, the medical directive would otherwise apply. Clinical judgement must be applied and an acceptable standard of care must be met. This may be based on peer and expert review. In such cases, a paramedic should continue attempts to contact the BHP after the treatment has been initiated. All patch failures must be reported in a timely manner in accordance with local policy and procedures. Paramedics should document the attempts to patch to the BH on the Ambulance Call Report (ACR).

Intro

Airway/ Breath.

Cardiac/ Circula.

LOC

Pain/ Sed./ Nausea

Proced.

CBRNE & Special Event

Cert. Standard

References

Airway / Breath.

If a BHP directs a paramedic to perform an assessment or intervention that exceeds the paramedic's scope of practice, the paramedic must advise the BHP of such and notify the physician that they cannot comply with the direction as it exceeds their scope of practice. In such cases, a paramedic should ask the BHP to provide alternative direction.

Incident Reporting

Cardiac / Circula.

Paramedics shall adhere to their ambulance service policies and the Ontario Ambulance Documentation Standards (incorporated by reference in Ontario Regulation 257/00) for incident reporting. Paramedics shall also adhere to additional RBH policies regarding reporting of clinical care incidents to the RBH.

Responsibility of Care

LOC

Pain/

Sed./

Nausea

Proced.

CBRNE & Special Event

Cert. Standard

References

While on scene, the highest level paramedic shall assess the patient and make a decision on the level of care required, and on the level of paramedic required for the care of the patient. The highest level paramedic is the ultimate patient care authority on the scene. If there is any disagreement between paramedics, the Base Hospital physician may be contacted. It is expected that when an intervention has been performed, the paramedic most appropriate for that intervention will remain responsible for the patient.

In all patient care, the highest level of paramedic is responsible for the care of the patient, including decisions on the level of care required during transport. A paramedic may choose to assign aspects of care and procedures to an alternate level paramedic, as long as the care and procedures are within that paramedic's scope of practice. Paramedics must alert the highest-level paramedic of any change of patient status.

When transferring care from one level of paramedic to another, paramedics shall provide:

- current CTAS level:
- a history of the patient's current problem(s) and relevant past medical history;
- pertinent physical findings;
- a summary of management at scene/enroute:
- the patient's response to treatment, including most recent vital signs; and
- the reason for transfer in cases of inter-facility transfers.

The transfer of responsibility of patient care is a critical juncture along the clinical care continuum. When transferring patient care to another health care provider (e.g. nurse, physician, etc.), a paramedic must comply with BLS PCS regarding such transfers.

Research

Clinical research is fundamental to the practice of medicine and the development of safer, more effective treatment options for patients. At times, research protocols require temporary changes to patient care standards. Changes to patient care standards will be approved and introduced by the MOH.

Conventions

"Conventions" refers to a consistent application of terms throughout the Medical Directives based on definitions below.

The word 'consider' is used repeatedly throughout the Medical Directives. Where this word appears, it indicates that a paramedic should initiate the treatment unless there is strong clinical rationale to withhold it. A paramedic must document their justification for withholding treatment on the ACR.

Medication Doses and Administration

Medication doses may be either in per kilogram or fixed doses, depending on common clinical practice. The number of recommended medication doses may be administered regardless of any previous self-administration by a patient. When more than one route of medication administration is listed, the order of preference for route of administration is from left to right. Clinical circumstances for each case should determine the final route chosen.

Pediatric medication doses can vary slightly according to the source of expert opinion. The pediatric medication doses in the ALS PCS are the preferred doses. However, medication doses as determined by an up-to-date version of a widely accepted pediatric emergency tape (e.g. Broselow Tape) are an acceptable alternative. Use of a pediatric emergency tape shall be documented on the ACR when it is used to determine a pediatric medication dose.

Medication doses may be calculated based upon weight or other factors and result in a fraction that cannot be measured accurately. Depending on the delivery method used, medication doses may require rounding from the exact dose calculated. In these cases, the medication dose delivered will be rounded to the closest dose that can accurately be measured.

Intro

Airway/ Breath.

Cardiac/

LOC

Pain/ Sed./ Nausea

Proced.

CBRNE & Special Event

Cert. Standard

References

ro

Airway/ Breath.

Cardiac/ Circula.

LOC

Pain/ Sed./ Nausea

Proced.

CBRNE & Special Event

Cert. Standard

References

AGE AND VITAL SIGNS

The general age cut off between adults and pediatrics is 18 years. There is a wide range of "normal" for vital signs in adults and especially pediatrics. As much as possible, ages for pediatrics and cut off points for vital signs have been kept consistent throughout the Medical Directives. However, clinical research and expert opinion have resulted in a number of exceptions which in each case has been deliberately chosen and is clearly noted in each Medical Directive. There is a deliberate gap in the definition of normotension and hypotension in adults.

ADULTS

Normotension SBP ≥100 mmHg
Hypotension SBP <90 mmHa

Heart rate Heart rate is always in beats per minute according to a cardiac monitor when it is applied. In situations where a cardiac monitor is not indicated then the heart rate is equal to the pulse rate.

Bradycardia HR <50 BPM
Tachycardia HR ≥100 BPM
Tachypnea RR ≥28 breath/min

PEDIATRICS

Age	Respiratory Rate	Heart Rate
0-3 months	30-60	90-180
3-6 months	30-60	80-160
6-12 months	25-45	80-140
1-3 yr	20-30	75-130
6 yr	16-24	70-110
10 yr	14-20	60-90

Normotension SBP \geq 90 mmHg + (2 x age in years) **Hypotension** SBP < 70 mmHg + (2 x age in years)

Weight (kg) (age x 2) + 10

HYPOGLYCEMIA

Age <2 years: glucometry <3.0 mmol/L Age ≥2 years: glucometry <4.0 mmol/L

LOA (Level of Awareness)

The word 'altered' refers to a GCS that is less than normal for the patient.

The word 'unaltered' refers to a GCS that is normal for the patient. This may be a GCS <15.

Commonly Used Abbreviations

The following abbreviations, in alphabetical order, appear in the Advanced Life Support Patient Care Standards:

Α	
ACP	Advanced Care Paramedic
ALS	Advanced Life Support
ALS PCS	Advanced Life Support Patient Care Standards
ASA	Acetylsalicylic acid
AV	Atrioventricular
AED	Automated external defibrillation
В	
BH	Base Hospital
BHP	Base Hospital Physician
BLS	Basic Life Support
BLS PCS	Basic Life Support Patient Care Standards
BP	Blood pressure
BPM	Beats per minute
BVM	Bag-valve-mask
С	
CCP	Critical Care Paramedic
COPD	Chronic obstructive pulmonary disease
cm	Centimeter
CPAP	Continuous positive airway pressure
CPR	Cardiopulmonary Resuscitation
CPSO	College of Physicians and Surgeons of Ontario
CTAS	Canadian Triage and Acuity Scale
CVA	Cerebral vascular accident
CVAD	Central venous access device
D	
DKA	Diabetic ketoacidosis
DNR	Diabotio Notodolabolo
-1111	Do Not Resuscitate
	Do Not Resuscitate
E	
E ECD ECG	Electronic control device Electrocardiogram

Emergency department

ED

Airway/ Breath.

Cardiac/ Circula.

LOC

Pain/ Sed./ Nausea

Proced.

CBRNE & Special Event

Cert. Standard

References

Intro	EDD ETCO ₂ ETT	Esophageal detection device End tidal carbon dioxide Endotracheal tube
Airway/ Breath.	FiO ₂ FRI	Fraction of inspired oxygen Febrile respiratory infection
Cardiac/ Circula.	g GCS gtts	Gram Glasgow Coma Scale Drops
LOC	H H₂O HR Hx	Water Heart rate History
Pain/ Sed./ Nausea	I IM IN IO	Intramuscular Intranasal Intraosseous
Proced.	IV J	Intravenous
CBRNE & Special Event	К	Joule
Cert. Standard	kg <u>L</u> LOA	Kilogram Level of awareness
References	LOC M	Level of consciousness/loss of consciousness
	Max. MAC mcg	Maximum Medical Advisory Committee Microgram

MDI mg	Metered dose inhaler Milligram	Intro
min Min. mL/kg mmHg MOHLTC ms	Minute Minimum Milliliter per kilogram Millimeters of mercury Ministry of Health and Long-Term Care Milliseconds	Airway/ Breath.
N N/A	Not applicable	Cardiac/ Circula.
NaCl nare NEB NPA NSAID	Sodium chloride Nostril Nebulized Nasopharyngeal airway Non-steroidal anti-inflammatory drug	LOC
OBHG OPA	Ontario Base Hospital Group Oropharyngeal airway	Pain/ Sed./ Nausea
Ped PCP PO	Pediatric Primary Care Paramedic By mouth/oral	Proced.
PEA PRN	Pulseless electrical activity As needed Every	CBRNE & Special Event
RBH ROSC	Regional Base Hospital Return of spontaneous circulation	Cert. Standard
SC SL SBP	Respiratory rate Subcutaneous Sublingual Systolic blood pressure	References

Airway/	SpO ₂ STEMI	Saturation of peripheral oxygen ST-segment elevation myocardial infarction
Breath.	TBI	Traumatic brain injury
Cardiac/ Circula.	TCA TCP TOP TOR	Tricyclic antidepressant Transcutaneous pacing Topical Termination of Resuscitation
LOC	U URTI V	Upper respiratory tract infection
Pain/ Sed./ Nausea	VF VT VSA W	Ventricular Fibrillation Ventricular Tachycardia Vital signs absent

Proced.

CBRNE & Special Event

Cert. Standard

References

Reference and Educational Notes

Within normal limits

WNI

The RBHs have created a companion document of reference and educational notes intended to assist paramedics in implementing these Medical Directives. This will facilitate regular updating of these notes without having to issue frequent changes to the standards. It is expected that paramedics have mastered the relevant information as part of initial training and certification and have maintained their knowledge through continuing education and self-study. The reference and educational notes do not define a standard of care: however, they should be considered useful in ensuring that an appropriate standard of care is met

Airway/ Breath.

Cardiac/ Circula.

LOC

Pain/ Sed./ Nausea

Proced.

CBRNE & Special Event

Cert. Standard

References

Destinat. Guide.

Intentionally Left Blank

Airway/ Breath.

Cardiac/ Circula.

LOC

Pain/ Sed./ Nausea

Proced.

CBRNE & Special Event

Cert. Standard

References

Intentionally Left Blank

Airway/Breathing

ADVANCED CARE PARAMEDIC MEDICAL DIRECTIVES



Airway /

Cardiac /

Circula.

LOC

Pain/

Sed./

Nausea

Proced.

CBRNE & Special Event

Cert.

Standard

References

Breath.

Orotracheal Intubation Medical Directive

An Advanced Care Paramedic may provide the treatment prescribed in this Medical Directive if authorized.

INDICATIONS

Need for ventilatory assistance or airway control;

AND

Other airway management is ineffective.

CONDITIONS

Lidocaine

AGE: N/A LOA: N/A HR: N/A RR: N/A SBP: N/A

Other: Orotracheal Intubation

Orotracheal Intubation

AGE: N/A
LOA: N/A
HR: N/A
RR: N/A
SBP: N/A
Other: N/A

CONTRAINDICATIONS

Lidocaine

Allergy or sensitivity to lidocaine.

Unresponsive patient.

Orotracheal Intubation

Age <50 years

AND

current episode of asthma exacerbation

AND

not in or near cardiac

TREATMENT



Patient Drug Dose Route Time.

Consider topical **lidocaine** spray (to the hypopharynx) for "awake" orotracheal intubation:

	Koute
	TOP
Dose	10 mg/spray
Max. dose	5mg/kg
Dosing interval	N/A
Max. # of doses	20 sprays

Consider orotracheal intubation:

With or without intubation facilitation devices. The maximum number of intubation attempts is 2.

Confirm orotracheal tube placement:	
Method	Method
Primary	Secondary
ETCO ₂ (Waveform capnography)	ETCO ₂ (Non-waveform device)
	Visualization
	Ausculation
	Chest rise
	Esophageal detection device

Airway/ Breath.

Cardiac/ Circula.

LOC

Pain/ Sed./ Nausea

Proced.

CBRNE & Special Event

Cert. Standard

References

Airway/ Breath.

An intubation attempt is defined as insertion of the laryngoscope blade into the mouth for the purposes of intubation.

CLINICAL CONSIDERATIONS

Cardiac/ Circula. Confirmation of orotracheal intubation must use ETCO₂ (Waveform capnography). If waveform capnography is not available or not working then at least 3 secondary methods must be used. Additional secondary ETT placement confirmation devices may be authorized by the local medical director.

LOC

ETT placement must be reconfirmed immediately after every patient movement.

Pain/ Sed./ Nausea

Proced.

CBRNE & Special Event

Cert. Standard

References

Nasotracheal Intubation Medical Directive – AUXII IARY

An Advanced Care Paramedic may provide the treatment prescribed in this Medical Directive if authorized.

INDICATIONS

Need for ventilatory assistance $\mbox{\bf OR}$ airway control;

AND

Other airway management is ineffective.

CONDITIONS

Xylometazoline

AGE: N/A
LOA: N/A
HR: N/A
RR: N/A
SBP: N/A
Other: N/A

Lidocaine

AGE: N/A
LOA: N/A
HR: N/A
RR: N/A
SBP: N/A
Other: Gag reflex

Nasotracheal Intubation

AGE: 28 years
LOA: N/A
HR: N/A
RR: N/A
SBP: N/A
Other: Spontaneous

Breathing

CONTRAINDICATIONS

Xylometazoline

Allergy or sensitivity to xylometazoline.

Lidocaine

Allergy or sensitivity to lidocaine

Unresponsive patient.

Nasotracheal Intubation

Age <50 years AND current episode of asthma exacerbation AND not in or near cardiac arrest.

Suspected basal skull fracture or mid-face fracture.

Uncontrolled epistaxis.

Anticoagulant therapy (excludes ASA).

Bleeding disorders.

Intro

Airway/ Breath.

Cardiac/ Circula.

LOC

Pain/ Sed./ Nausea

Proced.

CBRNE & Special Event

Cert. Standard

References

TREATMENT



Patient Drug Dose Route Time.

Breath.

Airway/

Cardiac/ Circula.

LOC

Pain/ Sed./ Nausea

Proced.

CBRNE & Special Event

Cert. Standard

References

Route

	TOPICAL (TOP)
Dose	2 sprays/nare
Max. single dose	2 sprays/nare
Dosing interval	N/A
Max. # of doses	1

Consider topical lidocaine spray (to the nares and/or hypopharynx):

Route

Dose 10 mg/spray

Max. single dose 5 mg/kg

Dosing interval N/A

Max. # of doses 20 sprays

Consider nasotracheal intubation:

Consider xylometazoline 0.1% spray:

The maximum number of intubation attempts is 2.

Confirm nasotracheal tube placement:

device)
device

CLINICAL CONSIDERATIONS

- A nasotracheal intubation attempt is defined as insertion of the nasotracheal tube into a nare.
- Confirmation of nasotracheal placement must use ETCO₂ (Waveform capnography). If wave-form capnography is not available or not working, then at least 2 secondary methods must be used.
- ETT placement must be reconfirmed immediately after every patient movement

Intro

Airway/ Breath.

Cardiac/ Circula.

LOC

Pain/ Sed./ Nausea

Proced.

CBRNE & Special Event

Cert. Standard

References

Supraglottic Airway Medical Directive – AUXILIARY

Airway/ Breath.

An Advanced Care Paramedic may provide the treatment prescribed in this auxiliary Medical Directive if authorized.

Cardiac/ Circula.

LOC

Pain/

INDICATIONS

Need for ventilatory assistance **OR** airway control;

AND

Other airway management is ineffective.

CONDITIONS

Supraglottic Airway

Supraglottic Airway

Sed./ Nausea AGE: N/A

LOA: GCS = 3

HR: N/A RR: N/A SBP: N/A

Other: Absent gag reflex

CBRNE & Special Event

Cert.

Standard

References

Proced.

CONTRAINDICATIONS

Active vomiting.

Inability to clear the airway.

Airway edema.

Stridor.

Caustic ingestion.

TREATMENT



Patient Drug Dose Route Time.

Consider supraglottic airway insertion:

The maximum number of supraglottic airway attempts is 2.

Confirm supraglottic airway placement: Method Primary Secondary ETCO₂ (Waveform capnography) ETCO₂ (Non-waveform device) Auscultation Chest rise

CLINICAL CONSIDERATIONS

- An attempt at supraglottic airway insertion is defined as the insertion of the supraglottic airway into the mouth.
- Confirmation of supraglottic airway must use ETCO₂ (Waveform capnography). If waveform capnography is not available or is not working, then at least 2 secondary methods must be used.

Intro

Airway/ Breath.

Cardiac/ Circula.

LOC

Pain/ Sed./ Nausea

Proced.

CBRNE & Special Event

Cert. Standard

References

Bronchoconstriction Medical Directive

Airway/ Breath. An Advanced Care Paramedic may provide the treatment prescribed in this Medical Directive if authorized.

Cardiac/ Circula. INDICATIONS

Respiratory distress;

AND

Suspected bronchoconstriction.

LOC

Salbutamol

Pain/ Sed./ Nausea

AGE: N/A

CONDITIONS

LOA: N/A HR: N/A RR: N/A

SBP: N/A Other: N/A

Proced.

CBRNE & Special Event

Cert. Standard

References

Epinephrine

AGE: N/A
WEIGHT: N/A
LOA: N/A
HR: N/A

RR: BVM ventilation required

SBP: N/A

Other: Hx of asthma

CONTRAINDICATIONS

Salbutamol

Allergy or sensitivity to salbutamol

Epinephrine

Allergy or sensitivity to epinephrine.

TREATMENT

5R_s

Patient Drug Dose Route Time.

Consider salbutamol:

	Weight <25 kg		Weight ≥25 kg	
	Route	Route	Route	Route
	MDI*	NEB	MDI*	NEB
Dose	Up to 600 mcg (6 puffs)	2.5 mg	Up to 800 mcg (8 puffs)	5 mg
Max. single dose	600 mcg	2.5 mg	800 mcg	5 mg
Dosing interval	5-15 min PRN	5-15 min PRN	5-15 min PRN	5-15 min PRN
Max. # of doses	3	3	3	3

^{* 1} puff=100mcg

Consider epinephrine:

Route	
IM	
Concentration	
1 mg/mL = 1:1,000	
0.01 mg/kg**	

0.5 mg
N/A
1

^{**}The epinephrine dose may be rounded to the nearest 0.05 mg

Intro

Airway/ Breath.

Cardiac/ Circula.

LOC

Pain/ Sed./ Nausea

Proced.

CBRNE & Special Event

Cert. Standard

References

Airway/ Breath.

Cardiac/

LOC

Pain/ Sed./ Nausea

Proced.

CBRNE & Special Event

Cert. Standard

References

Destinat. Guide.

CLINICAL CONSIDERATIONS

- Epinephrine should be the 1st medication administered if the patient is apneic. Salbutamol MDI may be administered subsequently using a BVM MDI adapter.
- Nebulization is contraindicated in patients with a known or suspected fever or in the setting of a declared febrile respiratory illness outbreak by the local medical officer of health.
- When administering salbutamol MDI, the rate of administration should be 100 mcg approximately every 4 breaths.
- A spacer should be used when administering salbutamol MDI.

Epinephrine 1 mg/mL = 1:1000 IM Dosing Chart

Dose (0.01 mg/kg) is rounded to the nearest 0.05mg Use a 1 mL syringe AGE WEIGHT DOSE (mg) VOLUME (mL) 3 months 0.05 mL 5 kg 0.05 mg 6 months 0.08 mg 0.10 mL kq 9 months 0.10 mg 0.10 mL 10 kg 0.10 mL 1 year 12 kg 0.12 mg 2 vears 14 ka 0.14 ma 0.15 mL 3 years 16 ka 0.16 ma 0.15 mL 4 vears 18 ka 0.18 ma 0.20 mL 0.20 mg 5 years 0.20 mL 20 kg 6 years 0.22 mg 0.20 mL 22 kg 0.24 mg 0.25 mL 7 years 24 kg 0.26 mg 0.25 mL 8 years 26 kg 9 vears 28 ka 0.28 ma 0.30 mL 0.30 mL 10 years 30 ka 0.30 ma 11 years 32 kg 0.32 ma 0.30 mL 12 vears 34 ka 0.34 ma 0.35 mL 0.36 mg 0.35 mL 13 years 36 kq 14 years 38 0.38 mg 0.40 mL kg Adult 0.50 mg 0.50 mL 50 kg

Note: Dosage administered can be calculated by the weight based calculation in the Medical Directive and/or by using the above chart. Administered dosage in the chart may be rounded to the nearest volume increment that can be accurately measured. Intro

Airway/ Breath.

Cardiac/ Circula.

LOC

Pain/ Sed./ Nausea

Proced.

CBRNE & Special Event

Cert. Standard

References

Airway / Breath.

Moderate to Severe Allergic Reaction Medical Directive

An Advanced Care Paramedic may provide the treatment prescribed in this Medical Directive if authorized

Cardiac/ Circula.

LOC

INDICATIONS

Exposure to a probable allergen;

AND

Signs and/or symptoms of a moderate to severe allergic reaction (including anaphylaxis).

CONDITIONS

Pain/ Sed./ Nausea

Proced.

CBRNE & Special Event

Cert Standard

References

Epinephrine				
AGE:	N/A			
WEIGHT:	N/A			
LOA:	N/A			
HR:	N/A			
RR:	N/A			
SBP:	N/A			
Other:	For anaphylaxis only.			

Diphenhydramine

AGF: N/A WEIGHT: ≥25 kg LOA: N/A HR· N/A RR: N/A SBP. N/A Other: N/A

CONTRAINDICATIONS

Epinephrine

Allergy or sensitivity to epinephrine.

Diphenhydramine

Allergy or sensitivity to diphenhydramine.

TREATMENT

5Rs

Patient Drug Dose Route Time.

Consider epinephrine:

	Route	
	IM	
	Concentration	
	1 mg/mL = 1:1,000	
Dose	0.01 mg/kg*	
Max. single dose	0.5 mg	
Dosing interval	Minimum 5 min	
Max. # of doses	2	

^{*} The epinephrine dose may be rounded to the nearest 0.05 mg

Consider diphenhydramine (if available and authorized):

	Weight ≥25 kg to <50 kg		Weight ≥50 kg	
	Route /V	Route IM	Route /V	Route IM
Dose	25 mg	25 mg	50 mg	50 mg
Max. single dose	25 mg	25 mg	50 mg	50 mg
Dosing interval	N/A	N/A	N/A	N/A
Max. # of doses	1	1	1	1

CLINICAL CONSIDERATIONS

▶ Epinephrine should be the first medication administered in anaphylaxis.

Intro

Airway/ Breath.

Cardiac/ Circula.

LOC

Pain/ Sed./ Nausea

Proced.

CBRNE & Special Event

Cert. Standard

References

Airway/ Breath.

Croup Medical Directive

An Advanced Care Paramedic may provide the treatment prescribed in this Medical Directive if authorized.

INDICATIONS

Cardiac/ Circula.

LOC

Pain/ Sed./

Nausea

Proced.

CBRNE &

Special Event Severe respiratory distress;

AND

Stridor at rest;

AND

Current history of URTI;

AND

Barking cough OR recent history of a barking cough.

CONDITIONS

Epinephrine

AGE: <8 years
LOA: N/A
HR: <200 bpm
RR: N/A

SBP: N/A
Other: N/A

CONTRAINDICATIONS

Epinephrine

Allergy or sensitivity to epinephrine

Cert. Standard

References



Patient Drug Dose Route Time.

Consider epinephrine:

	A g <1 y	Age ≥1 year to <8 years		
	Weight	Weight	Weight N/A Route NEB Concentration	
	<5 kg	≥5 kg		
	Route	Route		
	NEB	NEB		
	Concentration	Concentration		
	1 mg/mL = 1:1,000	1 mg/mL = 1:1,000	1 mg/mL = 1:1,000	
Dose	0.5 mg	2.5 mg	5 mg	
Max. single dose	0.5 mg	2.5 mg	5 mg	
Dosing interval	N/A	N/A	N/A	
Max. # of doses	1	1	1	

CLINICAL CONSIDERATIONS

The minimum initial volume for nebulization is 2.5 mL.

Intro

Airway/ Breath.

Cardiac/ Circula.

LOC

Pain/ Sed./ Nausea

Proced.

CBRNE & Special Event

Cert. Standard

References

Tension Pneumothorax Medical Directive

Airway/ Breath.

Cardiac /

Circula.

An Advanced Care Paramedic may provide the treatment prescribed in this Medical Directive if authorized.

INDICATIONS

Suspected tension pneumothorax;

AND

Critically ill OR VSA;

AND

Absent or severely diminished breath sounds on the affected side(s).

LOC

Pain/

Sed./ Nausea

Proced.

CBRNE &

Special Event

Cert. Standard Needle Thoracostomy

AGE: N/A

LOA: N/A HR: N/A RR: N/A

CONDITIONS

SBP: Hypotension or VSA

Other: N/A

CONTRAINDICATIONS

Needle Thoracostomy

N/A

TREATMENT

△ Mandatory Provincial Patch Point **△**

Patch to BHP for authorization to perform needle thoracostomy

Consider Needle Thoracostomy

References

CLINICAL CONSIDERATIONS

Needle thoracostomy may only be performed at the 2nd intercostal space in the midclavicular line.

Destinat. Guide.

Airway/Breathing Tension Pneumothorax Medical Directive

Continuous Positive Airway Pressure (CPAP) Medical Directive – AUXILIARY

An Advanced Care Paramedic may provide the treatment prescribed in this auxiliary Medical Directive if authorized.

INDICATIONS

Severe respiratory distress;

AND

Signs and/or symptoms of acute pulmonary edema **OR** COPD.

CONDITIONS

CPAP

AGE: ≥18 years LOA: N/A HR· N/A

RR: Tachypnea SBP: Normotension

Other: SpO₂ <90% or accessory muscle use

CONTRAINDICATIONS

CPAP

Asthma exacerbation.

Suspected pneumothorax.

Unprotected or unstable airway.

Major trauma or burns to the head or torso.

Tracheostomy.

Inability to sit upright.

Unable to cooperate.

Intro

Airway/ Breath.

Cardiac/ Circula.

LOC

Pain/ Sed./ Nausea

Proced.

CBRNE & Special Event

Cert. Standard

References

Airway/ Breath.

Cardiac/

LOC

Pain/ Sed./ Nausea

Proced.

CBRNE & Special Event

Cert. Standard

References

TREATMENT

Consider CF	PAP:		
	Initial setting	5 cm H₂O	Or equivalent flow rate of device as per BH direction
	Titration increment	2.5 cm H ₂ O	Or equivalent flow rate of device as per BH direction
	Titration interval	5 min	
	Maximum setting	15 cm H ₂ O	Or equivalent flow rate of device as per BH direction

Consider increasing FiO₂ (if available):

Initial FiO ₂	50-100%	
FiO₂ increment (if available on	SpO ₂ <92% despite treatment and/or	
device)	10cm H ₂ O pressure or equivalent flow rate of	
	device as per BH direction	
Maximum FiO ₂	100%	

Confirm CPAP pressure by manometer (if available)

CLINICAL CONSIDERATIONS

- CPAP may be briefly interrupted to provide medications when necessary.
- The positive pressure in the thorax may impede ventricular filling resulting in decreased preload.
- Patients should be continuously monitored for signs of hypo-perfusion.

Endotracheal and Tracheostomy Suctioning Medical Directive

An Advanced Paramedic may provide the treatment prescribed in this Medical Directive if authorized.

INDICATIONS

Patient with endotracheal or tracheostomy tube;

AND

Airway obstruction or increased secretions.

CONDITIONS

Suctioning

LOA: N/A
HR: N/A
RR: N/A
SBP: N/A

Other: N/A

AGE: N/A

CONTRAINDICATIONS

Suctioning

N/A

Intro

Airway/ Breath.

Cardiac/ Circula.

LOC

Pain/ Sed./ Nausea

Proced.

CBRNE & Special Event

Cert. Standard

References

TREATMENT



Patient Drug Dose Route Time.

Airway/ Breath.

Cardiac/ Circula.

LOC

Pain/ Sed./ Nausea

Proced.

CBRNE & Special Event

Cert. Standard

References

Destinat.

	Infant	Child	Adult
0	Suction at	Suction at	Suction at
Dose	60-100 mmHg	100-120 mmHg	100-150 mmHg
Max. single dose	N/A	N/A	N/A
Dosing interval	1 minute	1 minute	1 minute
Max. # of doses	5	5	5

CLINICAL CONSIDERATIONS

- ▶ Pre-oxygenate with 100% oxygen.
- In an alert patient, whenever possible, have patient cough to clear airway prior to suctioning.
- Do not exceed 10 seconds of suctioning.

Airway/ Breath.

Cardiac/ Circula.

LOC

Pain/ Sed./ Nausea

Proced.

CBRNE & Special Event

Cert. Standard

References

Airway/ Breath.

Cardiac/ Circula.

LOC

Pain/ Sed./ Nausea

Proced.

CBRNE & Special Event

Cert. Standard

References

Destinat.

Emergency Tracheostomy Tube Reinsertion Medical Directive

An Advanced Care Paramedic may provide the treatment prescribed in this Medical Directive if authorized.

INDICATIONS

Patient with existing tracheostomy where the inner and/or outer cannula(s) have been removed from the airway:

AND

Respiratory distress

AND

Inability to adequately ventilate

AND

There is no family member or caregiver who is available and knowledgeable to replace the tracheostomy cannula

CONDITIONS

Emergency Tracheostomy Tube Reinsertion

AGE: N/A
LOA: N/A
HR: N/A
RR: N/A
SBP: N/A
Other: N/A

CONTRAINDICATIONS

Emergency Tracheostomy Tube Reinsertion

Inability to landmark or visualize

TREATMENT

Consider Emergency Tracheostomy Tube Reinsertion

The maximum number of attempts is 2.

CLINICAL CONSIDERATIONS

- A reinsertion attempt is defined as the insertion of the cannula into the tracheostomy.
- A new replacement inner cannula is preferred over cleaning and reusing an existing one.
- Replacing the outer cannula with a new or cleaned one is preferred.

Airway/ Breath.

Cardiac/ Circula.

LOC

Pain/ Sed./ Nausea

Proced.

CBRNE & Special Event

Cert. Standard

References

Airway/ Breath.

Cardiac/ Circula.

LOC

Pain/ Sed./ Nausea

Proced.

CBRNE & Special Event

Cert. Standard

References

Intentionally Left Blank

Intentionally Left Blank

Intro

Airway/ Breath.

Cardiac/ Circula.

LOC

Pain/ Sed./ Nausea

Proced.

CBRNE & Special Event

Cert. Standard

References

Airway/ Breath.

Cardiac/ Circula.

LOC

Pain/ Sed./ Nausea

Proced.

CBRNE & Special Event

Cert. Standard

References

Intentionally Left Blank

Cardiac/Circulation

ADVANCED CARE PARAMEDIC MEDICAL DIRECTIVES



Airway/ Breath.

Medical Cardiac Arrest Medical Directive

An Advanced Care Paramedic may provide the treatment prescribed in this Medical Directive if authorized.

Cardiac/ Circula.

INDICATIONS

Non-traumatic cardiac arrest.

CPR

LOC

Pain/ Sed./ Nausea

Proced.

CBRNE & Special Event

Cert. Standard

References

CONDITIONS

AGE: N/A

LOA: Altered
HR: N/A
RR: N/A
SBP: N/A

Other: Performed in 2 minute intervals

Manual Defibrillation

AGE: ≥ 30 days LOA: Altered HR: N/A RR: N/A SBP: N/A

Other: VF **OR** pulseless VT

AED Defibrillation

AGE: ≥ 30 days LOA: Altered HR: N/A RR: N/A

SRP: N/A

Other: Defibrillation indicated If not using manual defibrillation

Epinephrine

AGE: ≥ 30 days LOA: Altered HR: N/A RR: N/A SBP: N/A Other: Anaphylaxis suspected as

er: Anaphylaxis suspected as causative event, IM route may be

Amiodarone

AGE: ≥ 30 days

LOA: Altered

HR: N/A

RR: N/A

SBP: N/A

Other: VF **OR** pulseless

Lidocaine

AGE: ≥30 days

LOA: Altered

HR: N/A

RR: N/A

SBP: N/A

Other: VF **OR** pulseless VT where amiodarone is not available

0.9% NaCl Fluid Bolus

AGE: ≥ 30 days LOA: Altered

HR: N/A RR: N/A SBP: N/A Other: PEA

> Any other rhythm where hypovolemia is suspected

CONTRAINDICATIONS

CPR

Obviously dead as per BLS PCS.

Meet conditions of Do Not Resuscitate (DNR) Standard.

Manual Defibrillation

Rhythms other than VF or pulseless VT.

AFD Defibrillation

Non-shockable rhythm.

Epinephrine

Allergy or sensitivity to epinephrine.

Amiodarone

Allergy or sensitivity to amiodarone.

Lidocaine

Allergy or sensitivity to lidocaine.

Use / Availability of amiodarone.

0.9% NaCl Fluid Bolus

Fluid overload.

Standard

Intro

Airway/

Cardiac /

Circula.

LOC

Pain/

Sed./

Nausea

Proced.

CBRNE &

Special Event

Cert.

Breath.

References

TREATMENT



Patient Drug Dose Route Time.

Consider CPR

Consider **supraglottic airway insertion:** where more than OPA/NPA and BVM required and without interrupting CPR

Consider Manual defibrillation

	Age	Age
	≥30 days to <8 years	≥8 years
Dose	1 defibrillation	1 defibrillation
Initial dose	2 J/kg	As per BH / manufacturer
Subsequent dose(s)	4 J/kg	As per BH / manufacturer
Dosing interval	2 min	2 min
Max. # of doses	N/A	N/A

Consider AED defibrillation (if not using manual defibrillation)

	A	Age		
	≥30 days i	≥30 days to <8 years		
	With Pediatric Attenuator Cable	Without Pediatric Attenuator Cable	N/A	
Dose	1 defibrillation	1 defibrillation	1 defibrillation	
Max. single dose	As per BH / manufacturer	As per BH / manufacturer	As per BH / manufacturer	
Dosing interval	2 min	2 min	2 min	
Max. # of doses	N/A	N/A	N/A	

Cardiac /

Airway/ Breath.

LOC

Pain/ Sed./ Nausea

Proced.

CBRNE & Special Event

Cert. Standard

References

Consider epinephrine:

(if anaphylaxis is suspected as the causative event of the cardiac arrest)

Route IM

Concentration 1 mg/mL = 1:1,000

Dose 0.01 mg/kg* Max. single dose 0.5 mg Dosing interval N/A Max. # of doses

Consider epinephrine:

Age

≥30 days to <12 years

Age ≥12 vears

	Rout	Route Route		te
	IV/IO/CVAD	ETT	IV / IO /CVAD	ETT
Solution	0.1 mg/mL (1:10,000)	1 mg/mL (1:1,000)	0.1 mg/mL (1:10,000)	as per BH
Dose	0.01 mg/kg*	0.1 mg/kg (max 2 mg)	1 mg	2 mg
Min. single dose	0.1 mg	1 mg	1 mg	2 mg
Dosing interval	4 min	4 min	4 min	4 min
Max. # of doses	N/A	N/A	N/A	N/A

^{*} The epinephrine dose may be rounded to the nearest 0.05 mg

Intro

Airway/ Breath.

Cardiac / Circula.

LOC

Pain/ Sed./ Nausea

Proced.

CBRNE & Special Event

Cert. Standard

References

^{*} The epinephrine dose may be rounded to the nearest 0.05 mg

Airway/ Breath.

Cardiac/ Circula.

LOC

Pain/ Sed./ Nausea

Proced.

CBRNE & Special Event

Cert. Standard

References

Destinat. Guide.

Consider amiodarone

	Age	Age	
	≥30 days to <12 years	≥12 years	
	Route	Route	
	IV / IO / CVAD	IV / IO / CVAD	
Initial Dose	5 mg/kg	300 mg	
Max. initial dose	300 mg	300 mg	
Subsequent dose(s)	5 mg/kg	150 mg	
Max. repeat dose	150 mg	150 mg	
Dosing interval	4 min	4 min	
Max. # of doses	2	2	

Consider lidocaine (if not using amiodarone)

	Age		Age	
	≥30 days to <	≥30 days to <12 years		rs
	Route	Route		!
	IV / IO /CVAD	IV / IO /CVAD ETT		ETT
Dose	1 mg/kg	2 mg/kg	1.5 mg/kg	3 mg/kg
Min. single dose	N/A	N/A	N/A	N/A
Dosing interval	4 min	4 min	4 min	4 min
Max. # of doses	2	2	2	2

Consider 0.9% NaCl fluid bolus

	Age	Age	
	≥30 days to <12 years	≥12 years	
	Route	Route	
	IV / IO / CVAD	IV/IO/CVAD	
Infusion	20 mL/kg	20 mL/kg	
Infusion interval	Immediate	Immediate	
Reassess every	100 mL	250 mL	
Max. volume	2,000 mL	2,000 mL	

Consider **intubation** (if the airway is not being adequately managed)

⚠ Mandatory Provincial Patch Point ⚠

Patch to BHP following 3 rounds of epinephrine (or after 3rd analyses if no IV/IO/CVAD/ETT access). If the BH patch fails, transport to the closest appropriate receiving facility following the 4th epinephrine administration (or 4th analysis if no IV/IO/CVAD/ETT access).

CLINICAL CONSIDERATIONS

- Consider very early transport after the 1st analysis (and defibrillation if indicated) in the following settings: pregnancy presumed to be ≥20 weeks gestation (fundus above umbilicus, ensure manual displacement of uterus to left), hypothermia, airway obstruction, suspected pulmonary embolus, medication overdose, toxicology, or other known reversible cause of arrest not addressed.
- Similarly, plan for extrication and transport for patients with refractory ventricular fibrillation and pediatric cardiac arrest (after 3 analyses), ensure quality CPR can be continued.
- In cardiac arrest associated with opioid overdose, continue standard medical cardiac arrest directive. There is no clear role for routine administration of paloxone in confirmed cardiac arrest
- ▶ Follow the *Deceased Patient Standard* once TOR has been implemented.
- The IV and IO routes of medication administration are preferred over the ETT route. However, ETT administration may be used if the IV/IO routes are delayed (e.a. ≥5 min).
- If hyperkalemia is suspected as the causative event of the cardiac arrest, consider patching early for calcium gluconate.

Intro

Airway/ Breath.

Cardiac/

LOC

Pain/ Sed./ Nausea

Proced.

CBRNE & Special Event

Cert. Standard

References

Airway/ Breath.

Cardiac/ Circula.

LOC

Pain/ Sed./ Nausea

Proced.

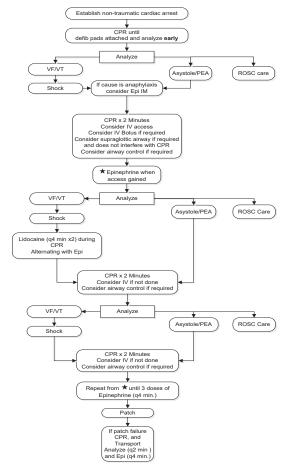
CBRNE & Special Event

Cert. Standard

References

Destinat. Guide.

ACP Medical Cardiac Arrest Algorithm



Cardiac/Circulation ACP Medical Cardiac Arrest Algorithm

Trauma Cardiac Arrest Medical Directive

An Advanced Care Paramedic may provide the treatment prescribed in this Medical Directive if authorized.

INDICATIONS

Cardiac arrest secondary to severe blunt or penetrating trauma.

CONDITIONS

CDD

AGE: N/A LOA: Altered

HR: N/A RR· N/A SRP: N/A

Other: Performed in 2

minute intervals

Manual Defibrillation

AGE: ≥30 davs LOA: Altered HR: N/A RR· N/A SRP: N/A

Other: VF OR pulseless VT

AFD Defibrillation

AGE: ≥30 davs LOA: Altered HR: N/A RR: N/A SRP: N/A Other: Defibrillation

indicated If not using manual defibrillation

Trauma TOR

AGE: ≥16 years I OA: Altered

HR· 0 RR: 0 SBP: N/A

Other: No palpable pulses AND No defibrillation delivered AND Monitored HR =0 OR Monitored HR >0 with the closest ED ≥30 min transport time away.

Intro

Airway/ Breath.

Cardiac / Circula.

LOC

Pain/ Sed./ Nausea

Proced.

CBRNE & Special Event

Cert Standard

References

CONTRAINDICATIONS

Airway / Breath.

Cardiac /

Circula.

LOC

Pain/ Sed./ Nausea

Proced.

CBRNE & Special Event

Cert. Standard

References

CPR

Obviously dead as per BLS PCS

Meet conditions of Do Not Resuscitate (DNR) Standard.

Manual Defibrillation

Rhythms other than VF or pulseless VT.

AED Defibrillation

Non-shockable rhythm.

Trauma TOR

Age <16 years.

Defibrillation delivered.

Monitored HR >0 and closest ED <30 min transport time away.

TREATMENT



Patient Drug Dose Route Time.

Consider CPR

Consider Manual Defibrillation:

	Age	Age
	≥30 days to <8 years	≥8 years
Dose	1 defibrillation	1 defibrillation
Initial dose	2 J/kg	As per BH / manufacturer
Dosing interval	N/A	N/A
Max. # of doses	1	1

Consider AED defibrillation (if not using manual defibrillation):

	Age		Age
	≥30 days t	≥30 days to <8 years	
	With Pediatric Attenuator Cable Without Pediatric Attenuator Cable		N/A
Dose	1 defibrillation	1 defibrillation	1 defibrillation
Max. single dose	As per BH / manufacturer	As per BH / manufacturer	As per BH / manufacturer
Dosing interval	N/A	N/A	N/A
Max. # of doses	1	1	1

Mandatory Provincial Patch Point A



Patch to BHP for authorization to apply the Trauma TOR if applicable. If the BH patch fails, or the Trauma TOR does not apply, transport to the closest appropriate receiving facility following the 1st analysis/defibrillation.

CLINICAL CONSIDERATIONS

If no obvious external signs of significant blunt trauma, consider medical cardiac arrest and treat according to the appropriate medical cardiac arrest directive

Intro

Airway/ Breath.

Cardiac / Circula.

LOC

Pain/ Sed./ Nausea

Proced.

CBRNE & Special Event

Cert. Standard

References

Airway/ Breath.

Cardiac / Circula.

LOC

Pain/ Sed./ Nausea

Proced.

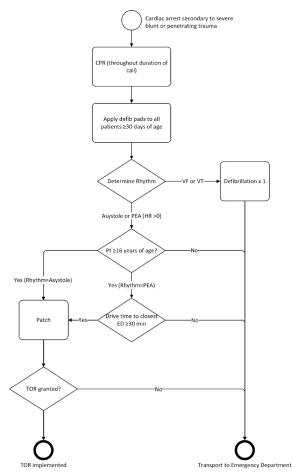
CBRNE & Special Event

Cert. Standard

References

Destinat. Guide.

Treatment – Algorithm for Trauma Arrest



Cardiac/Circulation Algorithm for Traumatic Cardiac Arrest

Hypothermia Cardiac Arrest Medical Directive

An Advanced Care Paramedic may provide the treatment prescribed in this Medical Directive if authorized.

INDICATIONS

Cardiac arrest secondary to severe hypothermia.

CONDITIONS

CPR

AGE: N/A LOA: Altered HR: N/A RR: N/A

SRP: N/A

Other: Performed in 2

Manual Defibrillation

AGE: ≥30 days
LOA: Altered
HR: N/A
RR: N/A
SBP: N/A
Other: VF OR

her: VF **OR** pulseless VT

AED Defibrillation

AGE: ≥30 days LOA: Altered HR: N/A RR: N/A

Other: Defibrillation indicated if not using manual defibrillation

CONTRAINDICATIONS

CPR

Obviously dead as per BLS PCS.

Meet conditions of Do Not Resuscitate (DNR) Standard.

Manual Defibrillation

Rhythms other than VF or pulseless VT.

AED Defibrillation

Non-shockable rhythm.

Intro

Airway/ Breath.

Cardiac/ Circula.

LOC

Pain/ Sed./ Nausea

Proced.

CBRNE & Special Event

Cert. Standard

References

TREATMENT Consider CPR

Airway / Breath.

Consider Manual Defibrillation:

Age Age ≥30 days to <8 years ≥8 years Dose 1 defibrillation 1 defibrillation Initial dose 2 J/kg As per BH / manufacturer N/A Dosina interval N/A Max. # of doses 1 1

Cardiac / Circula.

LOC

Pain/ Sed./ Nausea

Proced.

CBRNE & Special Event

Cert. Standard

References

Consider AED Defibrillation: (if not using manual defibrillation)

	Age	Age	e
	≥30 days to <8 years	≥8 ye	ars
		Without	
	With Pediatric	Pediatric	N/A
	attenuator cable	attenuator	14/7
		cable	
Dose	1 defibrillation	1 defibrillation	1 defibrillation
Man single dans	As per BH /	As per BH /	As per BH /
Max. single dose	manufacturer	manufacturer	manufacturer
Dosing interval	N/A	N/A	N/A
Max. # of doses	1	1	1

CLINICAL CONSIDERATIONS

 Transport to the closest appropriate facility without delay following the 1st analysis.

Foreign Body Airway Obstruction Cardiac Arrest Medical Directive

An Advanced Care Paramedic may provide the treatment prescribed in this Medical Directive if authorized.

INDICATIONS

Cardiac arrest secondary to an airway obstruction.

CONDITIONS

CPR

AGE: N/A

HR: N/A RR: N/A SBP: N/A

Other: Performed in 2

Manual Defibrillation

AGE: ≥30 days LOA: Altered HR: N/A

RR: N/A SBP: N/A

Other: VF OR pulseless VT

AED Defibrillation

AGE: ≥30 days
LOA: Altered
HR: N/A
RR: N/A
SBP: N/A

Other: Defibrillation indicated, if not using manual defibrillation

CONTRAINDICATIONS

CPR

Obviously dead as per BLS PCS.

Meet conditions of *Do Not Resuscitate (DNR) Standard.*

Manual Defibrillation

Rhythms other than VF or pulseless VT.

AFD Defibrillation

Non-shockable rhythm.

Intro

Airway/ Breath.

Cardiac/ Circula.

LOC

Pain/ Sed./ Nausea

Proced.

CBRNE & Special Event

Cert.

References

TREATMENT



Patient Drug Dose Route Time.

Consider CPR

Cardiac/ Circula.

Airway/ Breath.

Consider **foreign body removal** (utilizing BLS PCS maneuvers and/or laryngoscope and Magill forceps)

LOC

Consider Manual Defibrillation:

Age

	≥30 days to <8 years	≥8 years
Dose	1 defibrillation	1 defibrillation
Initial dose	2 J/kg	As per BH / manufacturer
Dosing interval	N/A	N/A
Max. # of doses	1	1

Δσρ

Pain/ Sed./ Nausea

Proced.

CBRNE & Special Event

Cert. Standard Consider **AED Defibrillation**: (if not using manual defibrillation)

	Age	760	
	≥30 days to <8 years	≥8 years	
	With Pediatric Attenuator Cable	Without Pediatric Attenuator Cable	N/A
Dose	1 defibrillation	1 defibrillation	1 defibrillation
Max. single dose	As per BH / manufacturer	As per BH / manufacturer	As per BH / manufacturer
Dosing interval	N/A	N/A	N/A
Max. # of doses	1	1	1

References

CLINICAL CONSIDERATIONS

- If the patient is in cardiac arrest following removal of the obstruction, initiate management as a medical cardiac arrest.
- If the obstruction cannot be removed, transport to the closest appropriate facility without delay following the 1st analysis.

Intro

Airway/ Breath.

Cardiac/ Circula.

LOC

Pain/ Sed./ Nausea

Proced.

CBRNE & Special Event

Cert. Standard

References

Airway/ Breath.

Neonatal Resuscitation Medical Directive

An Advanced Care Paramedic may provide the treatment prescribed in this Medical Directive if authorized.

Cardiac /

INDICATIONS

Neonatal patient.

LOC CONDITIONS

Resuscitation

AGE: <30 days of age

LOA: N/A
HR: N/A
RR: N/A
SBP: N/A

Other: N/A

Proced.

Pain/

Sed./

Nausea

CBRNE & Special Event

Cert. Standard

References

CONTRAINDICATIONS

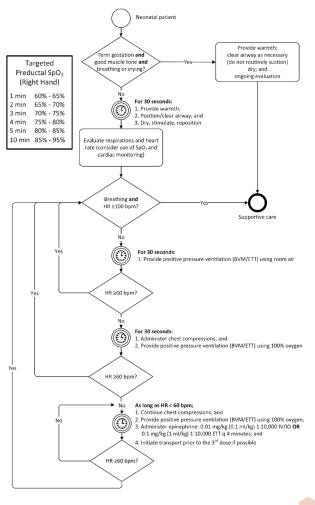
Resuscitation

TREATMENT

5R_s

N/A

Patient Drug Dose Route Time.



Airway/ Breath.

Cardiac/ <u>Ci</u>rcula.

LOC

Pain/ Sed./ Nausea

Proced.

CBRNE & Special Event

Cert. Standard

References

CLINICAL CONSIDERATIONS

oximetry monitoring.

If neonatal resuscitation is required, initiate cardiac monitoring and pulse

Airway/

Breath.

Cardiac/ Circula.

LOC

Pain/ Sed./ Nausea

Proced.

CBRNE & Special Event

Cert. Standard

References

Return of Spontaneous Circulation (ROSC) Medical Directive

An Advanced Care Paramedic may provide the treatment prescribed in this Medical Directive if authorized.

INDICATIONS

Patient with return of spontaneous circulation (ROSC) after the resuscitation was initiated.

CONDITIONS

0.9% NaCl Fluid Bolus

AGE: N/A LOA: N/A HR: N/A RR: N/A

SBP: Hypotension

Other: Chest auscultation is clear

Dopamine

AGE: ≥ 8 years

LOA: N/A

HR: N/A

RR: N/A

SBP: Hypotension

Other: N/A

CONTRAINDICATIONS

0.9% NaCl Fluid Bolus

Fluid overload. SBP ≥90 mmHq.

Dopamine

Allergy or sensitivity to dopamine.

Tachydysrhythmias excluding sinus tachycardia.

taonyourala.

Mechanical shock states.

Hypovolemia.

Pheochromocytoma.

Intro

Airway/ Breath.

Cardiac/

LOC

Pain/ Sed./ Nausea

Proced.

CBRNE & Special Event

Cert. Standard

References

TREATMENT



Patient Drug Dose Route Time.

Airway/ Breath.

Consider optimizing ventilation and oxygenation

Titrate oxygenation 94%-98%.

Avoid hyperventilation and target ETCO₂ to 30-40 mmHg with continuous waveform capnography (if available).

Cardiac/ Circula.

Consider 0.9% NaCl fluid bolus:

	Age	Age
	<12 years	≥ 12 years
	Route IV/IO/CVAD	Route IV/IO/CVAD
Infusion	10 mL/kg	10 mL/kg
Infusion interval	Immediate	Immediate
Reassess every	100 mL	250 mL
Max. volume	1,000 mL	1,000 mL

Pain/

LOC

Sed./ Nausea

Proced.

CBRNE & Special Event

Cert. Standard

Consider Dopamine:

Age
≥8 years
Route
IV
5 mcg/kg/min
5 mcg/kg/min
5 min
20 mcg/kg/min

NOTE: Titrate dopamine to achieve a SBP of \geq 90 to <110mmHg. If discontinuing dopamine electively, do so gradually over 5-10 minutes.

Consider 12 lead ECG acquisition and interpretation

References

Consider initiating transport in parallel with the above treatment.

800mcg/mL Dopamine Dosing Guide

DOPAMINE INFUSION RATE (mL/hr or drops/min with a microdrip set)

		•	•	•	•
	Drip Rate (drops/min)				
Weight			· · · ·		
(kg)	2	5	10	15	20
	(mcg/kg/minute)	(mcg/kg/minute)	(mcg/kg/minute)	(mcg/kg/minute)	(mcg/kg/minute)
5	1	2	4	6	8
10	2	4	8	11	15
15	2	6	11	17	23
20	3	8	15	23	30
25	4	9	19	28	38
30	5	11	23	34	45
35	5	13	26	39	53
40	6	15	30	45	60
45	7	17	34	51	68
50	8	19	38	56	75
55	8	21	41	62	83
60	9	23	45	68	90
65	10	24	49	73	98
70	11	26	53	79	105
75	11	28	56	84	113
80	12	30	60	90	120
85	13	32	64	96	128
90	14	34	68	101	135
95	14	36	71	107	143
100	15	38	75	113	150
105	16	39	79	118	158
110	17	41	83	124	165
115	17	43	86	129	173
120	18	45	90	135	180

Intro

Airway/ Breath.

Cardiac/ Circula.

LOC

Pain/ Sed./ Nausea

Proced.

CBRNE & Special Event

Cert. Standard

References

Airway /

Cardiac / Circula.

LOC

Pain/

Sed./

Nausea

CBRNE & Special

Event

Cert.

Breath.

Cardiac Ischemia Medical Directive

An Advanced Care Paramedic may provide the treatment prescribed in this Medical Directive if authorized.

INDICATIONS

Suspected cardiac ischemia.

CONDITIONS

ASA

AGE: ≥18 years LOA: Unaltered

HR: N/A RR: N/A

SBP: N/A

Other: Able to chew and swallow

Nitroglycerin

AGE: ≥18 years LOA: Unaltered HR: 60-159 bpm

RR: N/A

SBP: Normotension

Other: Prior history of nitroalycerin use OR IV access obtained

Morphine

AGE: ≥18 years LOA: Unaltered HR: N/A

N/A SBP: Normotension

RR:

Other: Severe pain (≥7/10 on pain scale)

CONTRAINDICATIONS Proced.

ASA

Allergy or sensitivity to ASA or NSAIDs.

If asthmatic, no prior use of ASA. Current active bleeding.

CVA or TBI in the previous 24 hours.

Nitroalvcerin

Allergy or sensitivity to nitrates.

Phosphodiesterase inhibitor use within the previous 48 hours

SBP drops by one-third or more of its initial value after nitroglycerin is administered.

12-lead ECG compatible with Right Ventricular MI.

Morphine

Allergy or sensitivity to morphine.

SBP drops by one-third or more of its initial value after morphine is administered

References

Standard

TREATMENT



Patient Drug Dose Route Time.

Consider ASA:

	Route
	PO
Dose	160-162 mg
Max. single dose	162 mg
Dosing interval	N/A
Max. # of doses	1

Consider 12-lead ECG acquisition and interpretation for STEMI

Consider Nitroglycerin:

	0.2		
	NO	YES	
	SBP	SBP	
	≥100 mmHg	≥100 mmHg	
	Route	Route	
	SL	SL	
Dose	0.3 mg OR 0.4 mg	0.3 mg OR 0.4 mg	
Лах. single dose	0.4 mg	0.4 mg	
Dosing interval	5 min	5 min	
Лах. # of doses	6	3	

STEMI

Consider Morphine: (after the $3^{\rm rd}$ dose of nitroglycerin or if nitroglycerin is contraindicated)

	Route
	IV
Dose	2 mg
Max. single dose	2 mg
Dosing interval	5 min
Max. # of doses	5

Intro

Airway/ Breath.

Cardiac/ Circula.

LOC

Pain/ Sed./ Nausea

Proced.

CBRNE & Special Event

Cert. Standard

References

CLINICAL CONSIDERATIONS

Airway/ Breath. Suspect a Right Ventricular MI in all inferior STEMIs and perform 15-lead ECG to confirm (ST-elevation ≥1mm in V4R). Do not administer nitroglycerin to a patient with a Right Ventricular STEMI.

Cardiac/

LOC

Pain/ Sed./ Nausea

Proced.

CBRNE & Special Event

Cert. Standard

References

Acute Cardiogenic Pulmonary Edema Medical Directive

An Advanced Care Paramedic may provide the treatment prescribed in this Medical Directive if authorized.

INDICATIONS

Moderate to severe respiratory distress;

AND

Suspected acute cardiogenic pulmonary edema.

CONDITIONS

Nitroglycerin

AGE: ≥18 years LOA: N/A

HR: 60-159 bpm

SBP: Normotension

Other: N/A

CONTRAINDICATIONS

Nitroglycerin

Allergy or sensitivity to nitrates.

Phosphodiesterase inhibitor use within the previous 48 hours.

SBP drops by one-third or more of its initial value after nitroglycerin is administered.

Intro

Airway/ Breath.

Cardiac/ Circula.

LOC

Pain/ Sed./ Nausea

Proced.

CBRNE & Special Event

Cert.

References

Destinat.

TREATMENT



Patient Drug Dose Route Time.

Airway/ Breath.

Cardiac/ Circula.

LOC

Pain/ Sed./ Nausea

Proced.

CBRNE & Special Event

Cert. Standard

References

Destinat. Guide.

Consider Nitroglycerin:

	SBP	SBP		
	≥100 mmHg to <140 mmHg	≥140 mmHg		
	IV or Hx*	IV or Hx*	IV or Hx*	
	Yes	No	Yes	
	Route	Route	Route	
	SL	SL	SL	
Dose	0.3 or 0.4 mg	0.3 or 0.4 mg	0.6 or 0.8 mg	
Max. single dose	0.4 mg	0.4 mg	0.8 mg	
Dosing interval	5 min	5 min	5 min	
Max. # of doses	6	6	6	

^{*}Hx refers to a patient with a prior history of nitroglycerin use

Consider 12-lead ECG acquisition and interpretation

CLINICAL CONSIDERATIONS

N/A

Cardiogenic Shock Medical Directive

An Advanced Care Paramedic may provide the treatment prescribed in this Medical Directive if authorized.

Intro

Airway/ Breath.

INDICATIONS

STEMI-positive 12-lead ECG;

AND

Cardiogenic shock.

Cardiac/ Circula.

LOC

CONDITIONS

0.9% NaCl Fluid Bolus

AGE: ≥18 years

LOA: N/A

HR: N/A

RR: N/A

SBP: Hypotension

Other: Chest auscultation is clear

Dopamine

AGE: ≥18 years LOA: N/A HR: N/A RR: N/A

SBP: Hypotension

Other: N/A

Pain/

Sed./ Nausea

Proced.

CBRNE & Special Event

CONTRAINDICATIONS

0.9% NaCI

Fluid overload. SBP ≥90 mmHg.

Dopamine

Allergy or sensitivity to dopamine.

Tachydysrhythmia excluding sinus tachycardia.

Mechanical shock states.

Hypovolemia.

Pheochromocytoma.

Cert. Standard

References

Destinat.

TREATMENT



Patient Drug Dose Route Time.

Airway/ Breath.

Cardiac/ Circula.

LOC

Pain/ Sed./ Nausea

Proced.

CBRNE & Special Event

Cert. Standard

References

Consider 0.9% NaCl Fluid Bolus:

	Age	
	≥18 years	
	Route	
	IV/IO/CVAD	
Infusion	10 mL/kg	
Infusion interval	N/A	
Reassess every	250 mL	
Max. volume	1,000 mL	

NOTE: If NaCl bolus contraindicated due to pulmonary crackles, consider dopamine.

Consider Dopamine:

	Route	
	IV	
Initial infusion rate	5 mcg/kg/min	
Titration increment	5 mcg/kg/min	
Titration interval	5 min	
Max. infusion rate	20 mcg/kg/min	

NOTE: Titrate dopamine to achieve a SBP of ≥90 to <110 mmHg. If discontinuing dopamine electively, do so gradually over 5-10 minutes.

CLINICAL CONSIDERATIONS

► Contact BHP if patient is bradycardic.

Symptomatic Bradycardia Medical Directive

An Advanced Care Paramedic may provide the treatment prescribed in this Medical Directive if authorized.

. .. /

Airway/ Breath.

INDICATIONS

Bradycardia;

AND

Hemodynamic instability.

Cardiac/ Circula.

LOC

Pain/

Sed./

Nausea

Proced.

CONDITIONS

Atropine

AGE: ≥18 years

LOA: N/A HR: <50 bpm

RR: N/A

SBP: Hypotension

Other: N/A

Transcutaneous Pacing

AGE: ≥18 years

LOA: N/A HR: <50 bpm

RR: N/A SBP: Hypotension

Other: N/A

Dopamine

AGE: ≥18 years

LOA: N/A HR: <50 bpm

RR: N/A

SBP: Hypotension

Other: N/A

CBRNE & Special Event

CONTRAINDICATIONS

Atropine

Allergy or sensitivity to atropine.

Hemodynamic stability.

Hypothermia.

History of heart transplant.

Transcutaneous Pacing

Hemodynamic stability.

Hypothermia.

Dopamine

Allergy or sensitivity to dopamine.

Tachydysrhythmias excluding sinus tachycardia.

Mechanical shock states.

Hypovolemia.

Pheochromocytoma.

Cert. Standard

References

Destinat.

Airway/ Breath.



TREATMENT

Patient Drug Dose Route Time.

Cardiac/ Circula. Consider rhythm determination

LOC

Consider **12 lead ECG acquisition and interpretation** (if this won't delay therapy)

Pain/ Sed./ Nausea Consider Atropine:

	Route
	IV
Dose	0.5 mg
Max. single dose	0.5 mg
Dosing interval	5 min
Max. # of doses	2

Proced.

⚠ Mandatory Provincial Patch Point ⚠

CBRNE & Special Event Patch to BHP for authorization to proceed with transcutaneous pacing and/or a dopamine infusion.

Cert. Standard Consider Transcutaneous Pacing

References

Destinat.

Consider Dopamine:

	Route	
	IV	
Initial infusion rate	5 mcg/kg/min	
Titration increment	5 mcg/kg/min	
Titration interval	5 min	
Max. infusion rate	20 mcg/kg/min	

D---4-

NOTE: Titrate dopamine to achieve a SBP of ≥90 to <110 mmHg. If discontinuing dopamine electively, do so gradually over 5-10 minutes.

CLINICAL CONSIDERATIONS

- Atropine may be beneficial in the setting of sinus bradycardia, atrial fibrillation, 1st degree AV block, or 2nd degree Type I AV block.
- A single dose of atropine should be considered for 2nd degree Type II or 3rd degree AV blocks with fluid bolus while preparing for TCP OR if there is a delay in implementing TCP OR if TCP is unsuccessful.

Intro

Airway/ Breath.

Cardiac/ Circula.

LOC

Pain/ Sed./ Nausea

Proced.

CBRNE & Special Event

Cert. Standard

References

Airway/ Breath.

Cardiac/ Circula.

LOC

Pain/

Sed./

Nausea

Proced.

CBRNE &

Special

Event

Cert

Standard

Tachydysrhythmia Medical Directive

An Advanced Care Paramedic may provide the treatment prescribed in this Medical Directive if authorized.

INDICATIONS

Symptomatic Tachydysrhythmia.

CONDITIONS

Valsalva Maneuver

AGE: ≥18 years LOA: Unaltered

HR: ≥150 bpm

RR: N/A

SBP: Normotension
Other: Narrow complex

and regular rhythm

Adenosine

AGE: ≥18 years LOA: Unaltered HR: ≥150 bpm

RR: N/A

SBP: Normotension
Other: Narrow complex and regular rhythm

Amiodarone

AGE: ≥18 years LOA: Unaltered HR: ≥120 bpm RR: N/A

SBP: Normotension
Other: Wide complex

and regular rhythm

Lidocaine

AGE: ≥18 years LOA: Unaltered

HR: ≥120 bpm

SBP: Normotension

Other: Wide complex and regular

rhythm

Synchronized Cardioversion

AGE: ≥18 years LOA: N/A

HR: ≥120 bpm (wide) **OR**

≥150 bpm (narrow)

RR: N/A

SBP: Hypotension

Other: Altered mental status, ongoing

chest pain, other signs of

shock

References

CONTRAINDICATIONS

Valsalva Maneuver

Sinus tachycardia or atrial fibrillation or atrial flutter.

Adenosine

Allergy or sensitivity to adenosine

Sinus tachycardia or atrial fibrillation or atrial flutter.

Patient taking dipyridamole or carbamazepine.

Bronchoconstriction on exam

Amiodarone

Allergy or sensitivity to amiodarone

Airway/ Breath.

Intro

Cardiac / Circula.

LOC

Lidocaine

Allergy or sensitivity to lidocaine.

Synchronized Cardioversion

N/A

TREATMENT



Patient Drug Dose Route Time.

Consider rhythm determination (confirm regularity)

Consider 12-lead ECG acquisition and interpretation to confirm QRS width (if this won't delay therapy)

Consider Valsalva Maneuver:

Perform a maximum of 2 attempts lasting 10 to 20 seconds duration each.

Consider Adenosine:

	Route	
	IV	
Initial dose	6 mg	
Subsequent does	12 mg	
Dosing interval	2 min	
Max. # of doses	2	

Pain/

Sed./ Nausea

Proced.

CBRNE & Special Event

Cert. Standard

References

Airway/ Breath.

Cardiac / Circula.

LOC

Pain/ Sed./ Nausea

Proced.

CBRNE & Special Event

Mandatory Provincial Patch Point A

Patch to BHP for authorization to proceed with amiodarone or lidocaine or if monomorphic wide complex regular rhythm for adenosine.

Consider Amiodarone (if available and authorized) OR Lidocaine (if not using amiodarone):

	Medication Amiodarone	Medication Lidocaine
	Route /V*	Route /V
Initial dose	150 mg	1.5 mg/kg
Subsequent dose	150 mg	0.75 mg/kg
Max. single dose	150 mg	150 mg
Dosing interval	10 min	10 min
Max. # of doses	2	3

^{*}Amiodarone should be administered by IV infusion over 10 min.

Mandatory Provincial Patch Point 🛕



Patch to BHP for authorization to proceed with synchronized cardioversion.

Consider Synchronized Cardioversion:

Administer up to 3 synchronized shocks in accordance with BHP direction and energy settings. (In the setting of a patch failure, the energy settings to be used are 100 J. 200 J and the maximum manufacturer setting.)

Cert Standard CLINICAL CONSIDERATIONS

N/A

References

Hyperkalemia Medical Directive

An Advanced Care Paramedic may provide the treatment prescribed in this Medical Directive if authorized.

INDICATIONS

Suspected hyperkalemia in patients at high risk, including:

Currently on dialysis; OR

History of end-stage renal disease; OR

Relevant incident history (i.e. prolonged crush injury);

AND

One of the following clinical situations:

Cardiac Arrest; OR

Pre-arrest with 12-lead ECG changes associated with Hyperkalemia.

CONDITIONS

Calcium Gluconate 10%

AGE: ≥18 years LOA: N/A HR: N/A RR: N/A

SBP: N/A Other: N/A Salbutamol

AGE: ≥18 years

HR: N/A RR: N/A SBP: N/A

Other: N/A

CONTRAINDICATIONS

Calcium Gluconate

Current Digoxin use.

Salbutamol

Allergy or sensitivity to salbutamol.

Intro

Airway/ Breath.

Cardiac/ Circula.

LOC

Pain/ Sed./ Nausea

Proced.

CBRNE & Special Event

Cert. Standard

References

Destinat.

TREATMENT



Patient Drug Dose Route Time.

Airway/ Breath.

Cardiac /

Circula.

Consider 12-lead ECG acquisition and interpretation

Mandatory Provincial Patch Point 🗥



Patch to BHP for authorization to proceed with calcium gluconate and salbutamol therapies.

LOC

Consider Calcium Gluconate 10%:

Route

IV/IO/CVAD 1 g (10 mL) over 2-3 minutes

Dose Max. single dose 1g (10 mL) Dosing interval 30 minutes Max. # of doses 2

Pain/ Sed./ Nausea

Proced.

CBRNE & Special

Cert. Standard

Event

Consider Salbutamol:

Route

	MDI*	NEB
Dose	1,600 mcg (16 puffs)	10 mg
Max. single dose	1,600 mcg	10 mg
Dosing interval	Immediate	Immediate
Max. # of doses	2	2

^{*1} puff=100mca

Consider 12-lead ECG acquisition and interpretation

References

CLINICAL CONSIDERATIONS

- In the Indications, the pre-arrest patient would be presenting with one or more of: hypotension, altered levels of awareness, or symptomatic bradycardia.
- ▶ 12-lead acquisition is intended for the patient not in cardiac arrest to establish the QRS duration before and after treatment.
- ▶ 12-lead changes suggestive of hyperkalemia are wide and bizarre QRS complexes [≥120 ms], peaked T waves, loss of P waves and/or a QRS complex with a "sine wave" appearance.
- Whenever possible, both calcium gluconate and salbutamol should be administered as the two medications have different modes of action.
- If appropriate, refer to the Symptomatic Bradycardia, Tachydysrhythmia, or Cardiac Arrest Medical Directives for further management of these patients.
- Sodium bicarbonate is not a very effective agent for hyperkalemia and so should not routinely be administered.
- ► Caution that calcium gluconate should only be administered in an IV/IO/CVAD that is running well.
- Calcium gluconate and sodium bicarbonate should not be mixed or administered in the same IV without flushing well.

Intro

Airway/ Breath.

Cardiac/

LOC

Pain/ Sed./ Nausea

Proced.

CBRNE & Special Event

Cert. Standard

References

Airway/ Breath.

Cardiac/ Circula.

LOC

Pain/ Sed./ Nausea

Proced.

CBRNE & Special Event

Cert. Standard

References

Destinat.

Intravenous and Fluid Therapy Medical Directive

An Advanced Care Paramedic may provide the treatment prescribed in this Medical Directive if authorized.

INDICATIONS

Actual or potential need for intravenous medication **OR** fluid therapy.

CONDITIONS

IV Cannulation AGE: N/A LOA: N/A HR: N/A RR: N/A

SBP: N/A Other: N/A

0.9% NaCl Fluid Bolus

AGE: N/A LOA: N/A HR: N/A RR: N/A SBP: Hypotension

Other: N/A

CONTRAINDICATIONS

IV Cannulation

Suspected fracture proximal to the access site

0.9% NaCl Fluid Bolus

Fluid overload. SBP ≥90 mmHa.

TREATMENT

Consider IV cannulation

Consider 0.9% NaCI maintenance infusion:

	Age	Age
	<12 years	≥12 years
	Route	Route
	IV/IO/CVAD	IV / IO / CVAD
Infusion	15 mL/hr	30-60 mL/hr
Infusion interval	N/A	N/A
Reassess every	N/A	N/A
Max. volume	N/A	N/A

Cardiac/Circulation Intravenous & Fluid Therapy Medical Directive

⚠ Mandatory Provincial Patch Point △

Patch to BHP for authorization to administer NaCl bolus to patients <12 years with suspected Diabetic Ketoacidosis (DKA).

Consider 0.9% NaCl fluid bolus:

	Age	Age	
	<12 years	≥12 years	
	Route	Route	
	IV / IO / CVAD	IV / IO / CVAD	
Infusion	20 mL/kg	20 mL/kg	
Infusion interval	Immediate	Immediate	
Reassess every	100 mL	250 mL	
Max. volume*	2,000 mL	2,000 mL	

^{*}The maximum volume of NaCl is lower for patients in cardiogenic shock.



Patient Drug Dose Route Time.

CLINICAL CONSIDERATIONS

- "PCP Assist IV" authorizes a PCP to cannulate a peripheral IV at the request and under the direct supervision of an ACP. The ACP will perform all further IV therapy in accordance with the Intravenous and Fluid Therapy Medical Directive once intravenous access is obtained. PCPs authorized for PCP Assist IV are not authorized to administer IV fluid or medication therapy.
- Adult IO and CVAD procedures are auxiliary Medical Directives described elsewhere. Fluid administration via the IO or CVAD routes only apply to paramedics authorized to perform these procedures.
- Microdrips and/or volume control administration sets should be considered when IV access is indicated for patients <12 years of age.

Intro

Airway/ Breath.

Cardiac/ Circula.

LOC

Pain/ Sed./ Nausea

Proced.

CBRNE & Special Event

Cert. Standard

References

Destinat.

Adult Intraosseous Medical Directive -ALIXII IARY

Airway/ Breath.

An Advanced Care Paramedic may provide the treatment prescribed in this auxiliary Medical Directive if authorized.

Cardiac / Circula.

INDICATIONS

Actual or potential need for intravenous medication **OR** fluid therapy:

AND

IV access is unobtainable;

AND

Cardiac arrest or near arrest state

LOC

CONDITIONS

Pain/ Sed./

Nausea

Proced.

IO

LOA: N/A HR· N/A

AGE: ≥12 years

RR: N/A SBP: N/A Other: N/A

CBRNE & Special Event

Cert Standard

CONTRAINDICATIONS

IO

Fracture or crush injuries proximal to the access site

Suspected or known replacement / prostheses immediately proximal to the access site

References

TREATMENT

Consider IO access

CLINICAL CONSIDERATIONS

N/A

Destinat. Guide.

Cardiac/Circulation Adult Intraosseous Medical Directive - Auxiliary

Pediatric Intraosseous Medical Directive

An Advanced Care Paramedic may provide the treatment prescribed in this Medical Directive if authorized

Intro

Airway/ Breath.

INDICATIONS

Actual or potential need for intravenous medication OR fluid therapy;

AND

Intravenous access is unobtainable;

AND

Cardiac arrest or near-arrest state.

CONDITIONS

in

AGE: <12 years LOA: N/A HR: N/A RR: N/A

Other: N/A

Cardiac/ Circula.

LOC

Pain/ Sed./ Nausea

Proced.

CONTRAINDICATIONS

IO

Fracture or crush injuries or suspected or known replacement / prosthesis proximal to the access site. CBRNE & Special Event

Cert. Standard

TREATMENT

Consider IO access

References

CLINICAL CONSIDERATIONS

N/A

Cardiac/Circulation Pediatric Intraosseous Medical Directive

CENTRAL VENOUS ACCESS DEVICE ACCESS MEDICAL **DIRECTIVE - AUXILIARY**

Airway/ Breath.

Circula.

An Advanced Care Paramedic may provide the treatment prescribed in this auxiliary Medical Directive if authorized

Cardiac / Actual or potential need for intravenous medication **OR** fluid therapy;

INDICATIONS

AND

IV access is unobtainable:

AND LOC

Cardiac arrest or near arrest state

Pain/ Sed./ Nausea

Proced.

CONDITIONS

CVAD Access

AGE: N/A LOA: N/A HR: N/A

RR· N/A SRP· N/A

Other: Patient has a

pre-existing accessible central venous catheter in place

Event Cert.

Standard

CBRNE &

Special

References

CONTRAINDICATIONS Intro

Airway/ Breath.

TREATMENT Cardiac/Circula.

Consider CTAD decide

CLINICAL CONSIDERATIONS

N/A

N/A

CLINICAL CONSIDERATIONS

Pain/ Sed./ Nausea

LOC

Proced.

CBRNE & Special Event

Cert. Standard

References

Intro Airway/ Breath. Cardiac/ Circula. LOC Pain/ Sed./ Intentionally Left Blank Nausea Proced. **CBRNE &** Special Event Cert. Standard References

Level of Consciousness

ADVANCED CARE PARAMEDIC MEDICAL DIRECTIVES

Hypoglycemia Medical Directive

Airway / Breath.

An Advanced Care Paramedic may provide the treatment prescribed in this Medical Directive if authorized.

INDICATIONS

Cardiac / Circula.

Agitation: OR Altered LOA; OR Seizure; OR

Symptoms of stroke.

LOC

CONDITIONS

AGE: N/A

Pain/ Sed./ Nausea

CBRNE &

Special Event

HR: RR.

Proced.

Dextrose

LOA: Altered N/A N/A SBP: N/A

Other: Hypoglycemia

CONTRAINDICATIONS

Dextrose

Allergy or sensitivity to dextrose.

Glucagon

Glucagon

Allergy or sensitivity to glucagon.

Pheochromocytoma.

Other: Hypoglycemia

AGF: N/A

SBP: N/A

HR: N/A N/A

RR·

LOA: Altered

References

Cert.

Standard

TREATMENT

5Rs

Patient Drug Dose Route Time.

Consider glucometry

Consider **Dextrose**: (D10W pre-mixed)

	Age	Age
	<30 days	≥30 days
	Concentration	Concentration
	D10W	D10W
	Route	Route
	IV	IV
Dose	0.2 g/kg (2 mL/kg)	0.2 g/kg (2 mL/kg)
Max. single dose	5 g (50 mL)	10 g (100 mL)
Dosing interval	10 min	10 min
Max. # of doses	2	2

Consider **Dextrose**: (D50W diluted as required if not using D10W)

	Age	Age	Age
	<30 days	≥30 days to <2 years	≥2 years
	Concentration	Concentration	Concentration
	D10W	D25W	D50W
	Route	Route	Route
	IV	IV	IV
Dose	0.2 g/kg (2 mL/kg)	0.5 g/kg (2mL/kg)	0.5 g/kg (1 mL/kg)
Max. single dose	5 g (50 mL)	10 g (40 mL)	25 g (50 mL)
Dosing interval	10 min	10 min	10 min
Max. # of doses	2	2	2

Intro

Airway/ Breath.

Cardiac/ Circula.

LOC

Pain/ Sed./ Nausea

Proced.

CBRNE & Special Event

Cert. Standard

References

Consider Glucagon: (if not using dextrose)

Airway / Breath.

Weight Weight <25 kg ≥25 kg Route Route IM 0.5 mg 1 mg Max. single dose 0.5 mg 1 mg

20 min

2

Cardiac / Circula.

LOC

CLINICAL CONSIDERATIONS

Dose

Dosina interval

Max. # of doses

If the patient responds to dextrose or glucagon, they may receive oral glucose or other simple carbohydrates.

20 min

2

- If only mild signs or symptoms are exhibited, the patient may receive oral glucose or other simple carbohydrates instead of dextrose or glucagon.
- If a patient initiates an informed refusal of transport, a final set of vital signs including blood glucometry must be attempted and documented.

Pain/ Sed./

Nausea

Proced.

CBRNE & Special Event

Cert. Standard

References

Seizure Medical Directive

An Advanced Care Paramedic may provide the treatment prescribed in this Medical Directive if authorized.

Airway/ Breath.

Intro

INDICATIONS

Active generalized motor seizure.

Cardiac/

CONDITIONS

Midazolam

AGE: N/A

LOA: Unresponsive

HR: N/A
RR: N/A
SBP: N/A
Other: N/A

LOC

Pain/ Sed./ Nausea

Proced.

CBRNE & Special Event

Cert. Standard

References

CONTRAINDICATIONS

Midazolam

Allergy or sensitivity to midazolam.

Hypoglycemia.

TREATMENT

Airway/ Breath. Patient Drug Dose Route Time.

Consider Midazolam:

Cardiac / Circula.

	Route			
	IV	IM	IN	Buccal
Dose	0.1 mg/kg	0.2 mg/kg	0.2 mg/kg	0.2 mg/kg
Max. single dose	5 mg	10 mg	10 mg	10 mg
Dosing interval	5 min	5 min	5 min	5 min
Max. # of doses	2	2	2	2

LOC

Pain/ Sed./ Nausea

CLINICAL CONSIDERATIONS

Conditions such as cardiac arrest and hypoglycemia often present as seizure and should be considered by a paramedic.

Proced.

CBRNE & Special Event

Cert. Standard

References

Opioid Toxicity Medical Directive

An Advanced Care Paramedic may provide the treatment prescribed in this Medical Directive if authorized.

Intro

Airway/ Breath.

Cardiac/ Circula.

00

Pain/ Sed./ Nausea

Proced.

CBRNE & Special Event

Cert. Standard

References

Destinat.

INDICATIONS

Altered LOC;

AND

Respiratory depression;

AND

Inability to adequately ventilate;

AND

Suspected opioid overdose.

CONDITIONS

Naloxone

AGE: ≥12 years LOA: Altered HR: N/A

RR: <10 breaths/min

SBP: N/A Other: N/A

CONTRAINDICATIONS

Naloxone

Allergy or sensitivity to naloxone. Uncorrected hypoglycemia.

TREATMENT

Dose

Consider Naloxone:

Max. single dose



Patient Drug Dose Route Time.

Route

SC

0.8 mg

0.8 mg

Airway / Breath.

Cardiac /

Circula.

LOC

Dosing interval 10 min 10 min 10 min immediate Max. # of doses 3 3 3 3*

Route

IΜ

0.8 mg

0.8 mg

Route

IN

0.8 mg

0.8 mg

Route

IV

Up to 0.4 mg

0.4 mg

*For the IV route, titrate naloxone only to restore the patient's respiratory status.

Pain/ Sed./ Nausea

Proced.

CBRNE &

Special

Event

CLINICAL CONSIDERATIONS

- Naloxone may unmask alternative toxidromes in mixed overdose situations (leading to possible seizures, hypertensive crisis, etc.).
- Naloxone is shorter acting than most narcotics and these patients are at high risk of having a recurrence of their narcotic effect. Every effort should be made to transport the patient to the closest appropriate receiving facility for ongoing monitoring.
- Combative behaviour should be anticipated following naloxone administration and paramedics should protect themselves accordingly. thus the importance of gradual titrating (if given IV) to desired clinical effect: respiratory rate ≥10, adequate airway and ventilation, not full alertness. If adequate ventilation and oxygenation can be accomplished with a BVM and basic airway management, this is preferred over naloxone administration

Cert Standard

References

Suspected Adrenal Crisis Medical Directive

Intro

An Advanced Care Paramedic may provide the treatment prescribed in this Medical Directive if authorized

Airway/ Breath.

INDICATIONS

A patient with primary adrenal failure who is experiencing clinical signs of adrenal crisis

Cardiac/ Circula.

CONDITIONS

Hydrocortisone

AGE: N/A LOA: N/A

HR: N/A

SBP: N/A

Other: Paramedics are presented with a vial of hydrocortisone for identified patient;

AND

Age-related hypoglycemia; OR

GI symptoms (vomiting, diarrhea, abdominal pain); OR

Syncope; OR

Temperature \geq 38°C; **OR** Suspected/history of fever; **OR**

Altered level of awareness; **OR** Age-related tachycardia; **OR** Age related hypotension

LOC

Pain/ Sed./ Nausea

Proced.

CBRNE & Special Event

Cert. Standard

CONTRAINDICATIONS

Hydrocortisone

Allergy or sensitivity to hydrocortisone.

References

TREATMENT

Airway/ Breath.



Patient Drug Dose Route Time.

Cardiac /

 Consider Hydrocortisone:

 Route

 IM

 Dose
 2 mg/kg*

 Max. single dose
 100 mg

 Dosing interval
 N/A

 Max. # doses
 1

LOC

Pain/ Sed./ Nausea

*Dose should be rounded to the nearest 10 mg

Proced.

CLINICAL CONSIDERATIONS

CBRNE & Special Event Patients treated under this directive require ongoing monitoring at the closest appropriate receiving facility.

Cert. Standard

References

Intentionally Left Blank

Intro

Airway/ Breath.

Cardiac/ Circula.

oc

Pain/ Sed./ Nausea

Proced.

CBRNE & Special Event

Cert. Standard

References

Airway/ Breath.

Cardiac / Circula.

LOC

Pain/ Sed./ Nausea

Proced.

CBRNE & Special Event

Cert. Standard

References

Destinat. Guide. Intentionally Left Blank

Pain/Sedation/Nausea ADVANCED CARE PARAMEDIC MEDICAL DIRECTIVES

Analgesia Medical Directive

Airway / Breath.

An Advanced Care Paramedic may provide the treatment prescribed in this Medical Directive if authorized.

Cardiac / Circula.

LOC

Pain/

Sed./

Nausea

INDICATIONS

Pain

CONDITIONS

Acetaminophen

AGE: ≥12 years LOA: Unaltered

HR· N/A RR· N/A SRP: N/A Other: N/A

Proced.

CBRNE & Special Event

Cert. Standard

References

AGE: ≥12 years LOA: Unaltered HR: N/A

RR· N/A SRP: N/A Other: N/A

Ketorolac

AGE: ≥12 years LOA: Unaltered N/A HR:

RR:

N/A SBP: Normotension

Other: Restricted to those who are unable to tolerate oral

medications

Morphine

Ibuprofen

AGE: ≥1 year LOA: Unaltered HR: N/A RR: N/A

SBP: Normotension Other: Severe Pain

Fentanyl

AGE: ≥1 year LOA: Unaltered HR: N/A RR: N/A

SBP: Normotension Other: Severe Pain

CONTRAINDICATIONS

Acetaminophen

Acetaminophen use within previous 4 hours

Allergy or sensitivity to acetaminophen

Hx of liver disease

Active vomiting

Unable to tolerate oral medication

Suspected ischemic chest pain

Ibuprofen

NSAID and Ibuprofen use within previous 6 hours

Allergy or sensitivity to ASA or NSAIDs

Patient on anticoagulation therapy

Current active bleeding

Hx of peptic ulcer disease or GI bleed

Pregnant

If asthmatic, no prior use of ASA or other NSAIDs

CVA or TBI in the previous 24 hours

Known renal impairment

Active vomiting

Unable to tolerate oral medication

Suspected ischemic chest pain

Intro

Airway/ Breath.

Cardiac/ Circula.

LOC

Pain/ Sed./ Nausea

Proced.

CBRNE & Special Event

Cert. Standard

References

Destinat.

Airway /

Cardiac /

Circula.

LOC

Pain/

Sed./ Nausea

Breath.

Ketorolac

NSAID or Ibuprofen use within previous 6 hours

Allergy or sensitivity to ASA or NSAIDs

Patient on anticoagulation therapy

Current active bleeding

Hx of peptic ulcer disease or GI bleed

Pregnant

If asthmatic, no prior use of ASA or other NSAIDs

CVA or TBI in the previous 24 hours

Known renal impairment

Suspected ischemic chest pain

Morphine

Allergy or sensitivity to morphine

Treatment of headache

Treatment of chronic pain

SBP drops by one-third or more of its initial value after morphine is administered

Suspected ischemic chest pain (refer to Cardiac Ischemia Medical Directive for suspected cardiac ischemia)

Allergy or sensitivity to fentanyl

Treatment of chronic pain

SBP drops by one-third or more of its initial value after fentanyl is administered

Fentanyl

Treatment of headache

Suspected ischemic chest pain

CBRNE &

Special Event

Proced.

Cert. Standard

References

TREATMENT

Consider acetaminophen

	Age	Age
	≥12 years to <18 years	≥18 years
Route	PO	PO
Dose	500-650 mg	960-1,000 mg
Max. single dose	650 mg	1,000 mg
Dosing interval	N/A	N/A
Max. # doses	1	1

Consider ibuprofen Age ≥12 years Route PO Dose 400 mg Max. single dose 400 mg Dosing interval N/A Max. # doses 1

	Age
	≥12 years
Route	IM/IV
Dose	10-15 mg
Max. single dose	15 mg
Dosing interval	N/A
Max. # doses	1

Age

≥18 years

IV/IN

25 - 75 mcg

75 mcg 5 mins

4

225 mcg

Canaidar **kataralaa**

Intro

Airway/ Breath.

Cardiac / Circula.

LOC

Pain/ Sed./ Nausea

Proced.

CBRNE & Special Event

Cert. Standard

References

Consider fentanyl (if available and authorized)

Pain/Sedation/Nausea Analgesia Medical Directive

108

Destinat. Guide.

Patch to BHP for authorization and dosage verification before administering morphine or fentanyl for children < 12 years old

Consider morphine

Route

Max. single dose

Dosing interval

Max. # of doses

Max. cumulative dose

Dose

	Age	Age
	≥1 year to <18 years	≥18 years
Route	IV/SC	IV/SC
Dose	0.05-0.1 mg/kg	2 - 10 mg
Max. single dose	5 mg	10 mg
Dosing interval	15 min	15 mins
Max. # of doses	4	4
Max. cumulative dose	10 mg	20 mg

Age

≥1 year to <18 years

IV/IN

Up to 1 mcg/kg

75 mcg

5 min

225 mcg

CLINICAL CONSIDERATIONS

Airway / Breath.

- Whenever possible, consider co-administration of acetaminophen and ibuprofen.
- ▶ Suspected renal colic patients should routinely be considered for ketorolac and morphine or fentanyl.
- Cardiac / Circula.
- ► Exercise caution when using narcotics in opioid naïve patients and patients ≥65 years older as they may be more sensitive to dosages. ▶ Consider starting with lower doses. When higher doses of morphine (5-10 mg) or
- single dose is reached to avoid nausea and vomiting. Fentanyl should not be used in combination with morphine unless authorized by

fentanyl (50-75 mcg) are given intravenously for severe pain, consider administering medication in small aliquots a 3 minutes until desired effect or max.

BHP ▶ The maximum volume of fentanyl that may be administered IN is 1mL per nare.

LOC

Pain/ Sed./ Nausea

Proced.

CBRNE & Special Event

Cert. Standard

References

Intentionally Left Blank

Intro

Airway/ Breath.

Cardiac/ Circula.

LOC

Pain/ Sed./ Nausea

Proced.

CBRNE & Special Event

Cert. Standard

References

Airway/ Breath.

Cardiac / Circula.

LOC

Pain/ Sed./ Nausea

Proced.

CBRNE & Special Event

Cert. Standard

References

Destinat. Guide.

Intentionally Left Blank

Intentionally Left Blank

Airway/ Breath.

Intro

Cardiac/ Circula.

LOC

Pain/ Sed./ Nausea

Proced.

CBRNE & Special Event

Cert. Standard

References

Procedural Sedation Medical Directive – AUXILIARY

Airway/ Breath.

An Advanced Care Paramedic may provide the treatment prescribed in this Medical Directive if authorized.

INDICATIONS

Cardiac / Circula.

Post-intubation:

OR

Transcutaneous pacing.

LOC

CONDITIONS

Pain/ Sed./ Nausea

Proced.

Midazolam

AGE: ≥18 years LOA: N/A

LOA. N/

HR: N/A

RR: ≥10/min*

SBP: Normotension

Other: N/A

CBRNE & Special Event

*Non-intubated patients only

Cert. Standard

CONTRAINDICATIONS

Midazolam

Allergy or sensitivity to midazolam.

References

TREATMENT

5Rs

Patient Drug Dose Route Time.

Consider Midazolam:

	Route
	IV
Dose	2.5-5 mg
Max. single dose	5 mg
Dosing interval	5 min
Max. total dose	10 mg
Max. # doses	2

CLINICAL CONSIDERATIONS

N/A

Intro

Airway/ Breath.

Cardiac/ Circula.

LOC

Pain/ Sed./ Nausea

Proced.

CBRNE & Special Event

Cert. Standard

References

Combative Patient Medical Directive

Airway/ Breath. An Advanced Care Paramedic may provide the treatment prescribed in this Medical Directive if authorized.

INDICATIONS

Cardiac / Circula.

Combative or violent or agitated behaviour that requires sedation for patient safety.

LOC

Pain/

Sed./

Nausea

Proced.

CONDITIONS

Midazolam

AGE: ≥18 years

HR: N/A RR: N/A

SBP: Normotension

Other: No reversible causes (e.g. hypoglycemia, hypoxia,

hypotension)

Ketamine

AGE: ≥18 years

LOA: N/A HR: N/A RR: N/A

SBP: Normotension

Other: Suspected excited delirium.

hypotension)

severe violent psychosis

No reversible causes (e.g. hypoglycemia, hypoxia,

CBRNE & Special

CONTRAINDICATIONS

Cert. Standard

Event

Allergy or sensitivity to midazolam.

Midazolam

Ketamine

Allergy or sensitivity to ketamine.

Known history of asthma.

Known pregnancy.

References

TREATMENT



Patient Drug Dose Route Time.

Mandatory Provincial Patch Point A



Patch to BHP for authorization to proceed with midazolam or ketamine if unable to assess the patient for normotension or reversible causes.

Airway/ Breath.

Cardiac /

Circula.

Intro

Consider Midazolam:

	Age
	≥18 years
Route	IV/ IM
Dose	2.5-5 mg
Max. single dose	5 mg
Dosing interval	5 min
Max. total dose	10 mg
Max. # doses	2

LOC

Pain/ Sed./ Nausea

Consider Ketamine: (if available and authorized)

	Age	Age	
	≥18 years to <65 years	≥65 years	
Route	IM	IM	
Dose	5 mg/kg	3 mg/kg	
Max. single dose	500 mg	300 mg	
Dosing interval	N/A	N/A	
Max. # doses	1	1	

Proced.

CBRNE & Special Event

Cert. Standard

References

Destinat. Guide.

CLINICAL CONSIDERATIONS

- Do not co-administer midazolam and ketamine unless direction received. from BHP
- If ketamine emergence reaction develops, a BHP patch is required if further sedation orders are required.
- Consider obtaining IV access once patient has been sedated.
- ▶ ETCO₂ monitoring is recommended once patient has been sedated.

Nausea / Vomiting Medical Directive – AUXILIARY

Airway/ Breath.

An Advanced Care Paramedic may provide the treatment prescribed in this Auxiliary Medical Directive if authorized.

Cardiac /

INDICATIONS

Nausea:

OR

Vomiting.

LOC

CONDITIONS

Dimenhydrinate

Pain/ Sed./ Nausea

Proced.

AGE: N/A Weight: ≥25 kg LOA: Unaltered

HR: N/A RR: N/A SBP: N/A Other: N/A

CBRNE & Special Event

Cert.

Standard

CONTRAINDICATIONS

Dimenhydrinate

Allergy or sensitivity to dimenhydrinate or other antihistamines.

Overdose on antihistamines or anticholinergics or tricyclic antidepressants.

References



Patient Drug Dose Route Time.

Consider Dimenhydrinate:

	Weight ≥25 kg to <50 kg		Weight ≥50 kg	
	Route	Route	Route	Route
	IV	IM	IV	IM
Dose	25 mg	25 mg	50 mg	50 mg
Max. single dose	25 mg	25 mg	50 mg	50 mg
Dosing interval	N/A	N/A	N/A	N/A
Max. # of doses	1	1	1	1

CLINICAL CONSIDERATIONS

Prior to IV administration, dilute dimenhydrinate (concentration of 50mg/1mL) 1:9 with Normal Saline or sterile water. If administered IM do not dilute. Intro

Airway/ Breath.

Cardiac/ Circula.

LOC

Pain/ Sed./ Nausea

Proced.

CBRNE & Special Event

Cert. Standard

References

Intro

Airway/
Breath.

LOC

Circula.

Pain/ Sed./ Nausea

Proced.

CBRNE & Special Event

Cert. Standard

References

Intentionally Left Blank

Intentionally Left Blank

Intro

Airway/ Breath.

Cardiac/ Circula.

LOC

Pain/ Sed./ Nausea

Proced.

CBRNE & Special Event

Cert. Standard

References

Intro Airway/ Breath. Cardiac / Circula. LOC Pain/ Sed./ Intentionally Left Blank Nausea Proced. CBRNE & Special Event Cert. Standard References

Procedural

ADVANCED CARE PARAMEDIC MEDICAL DIRECTIVES

Airway/ Breath.

Electronic Control Device Probe Removal Medical Directive - AUXILIARY

An Advanced Care Paramedic may provide the treatment prescribed in this auxiliary Medical Directive if authorized.

Cardiac/ Circula.

INDICATIONS

Electronic Control Device probe(s) embedded in patient.

CONDITIONS

LOC

Pain/

Probe Removal AGE: ≥18 years

LOA: Unaltered HR: N/A RR: N/A SBP: N/A

Sed./ SBP: N/A Other: N/A

Proced.

CONTRAINDICATIONS

Probe Removal

Probe(s) embedded above the clavicles, in the nipple(s), or in the genital area.

CBRNE & Special Event

TREATMENT

Consider Probe Removal

Cert. Standard

CLINICAL CONSIDERATIONS

References

- Police may require preservation of the probe(s) for evidentiary purposes.
- This directive is for removal of ECD only and in no way constitutes treat and release, normal principles of patient assessment and care apply.

Destinat. Guide.

Procedural Electronic Control Device Probe Removal Medical Directive – Auxiliary

Intentionally Left Blank

Intro

Airway / Breath.

Cardiac/ Circula.

LOC

Pain/ Sed./ Nausea

Proced.

CBRNE & Special Event

Cert. Standard

References

Home Dialysis Emergency Disconnect Medical Directive

Airway/ Breath.

An Advanced Care Paramedic may provide the treatment prescribed in this Medical Directive if authorized.

Cardiac/ Circula.

INDICATIONS

Patient receiving home dialysis (hemo or peritoneal) and connected to dialysis machine and requires transport to the closest appropriate receiving facility;

LOC

Patient is unable to disconnect;

AND

AND

Pain/ Th

There is no family member of caregiver who is available and knowledgeable in dialysis disconnect .

CONDITIONS

Proced.

Sed./ Nausea

Home Dialysis Emergency Disconnect

CBRNE & Special Event AGE: N/A

HR: N/A RR: N/A SBP: N/A

Other: N/A

Cert. Standard

CONTRAINDICATIONS

References

Home Dialysis Emergency Disconnect

N/A

TREATMENT

Consider Home Dialysis Emergency Disconnect

CLINICAL CONSIDERATIONS

- Generally, an emergency disconnect kit with materials and instructions can be found hanging from the dialysis machine or nearby on the wall.
- Ensure both the patient side and machine side of the connection are clamped <u>before</u> disconnecting and attaching end caps.

Intro

Airway / Breath.

Cardiac/ Circula.

LOC

Pain/ Sed./ Nausea

Proced.

CBRNE & Special Event

Cert. Standard

References

Emergency Dialysis Disconnect Prompt Card

Airway/ Breath.

Cardiac/ Circula.

Hemodialysis

- Clamp patient side tubing clamps
- Clamp machine side clamps
- Attach sterile Luer Lock caps to the ends of the patient tubing
- Disregard any alarms that may sound from the machine
- Secure patient tubing and cover with abdo pad

LOC

Pain/

Sed./

Nausea

Continuous Ambulatory Peritoneal Dialysis (CAPD)

- Close the twist clamp
- Clamp both the fill and drain bag tubing with clamps supplied in disconnect kits
- Screw a sterile Luer Lock on the patient side tubing
 - Snap a sterile Luer Lock on the machine side tubing
- Secure patient tubing and cover with abdo pad

Proced.

CBRNE & Special Event

Automatic Peritoneal Dialysis (APD)

- Push "Stop" button on APD machine
- Close the twist clamp
- Disconnect the patient tubing from the machine tubing
- Screw a sterile mini cap on the patient tubing
- Snap a mini cap on the machine tubing
- Secure patient tubing and cover with abdo pad

References

Cert.

Standard

(Chart provided by CPER)

Emergency Childbirth Medical Directive

An Advanced Care Paramedic may provide the treatment prescribed in this Medical Directive if authorized.

Airway /

Intro

INDICATIONS

Pregnant patient experiencing labour; OR

Post-partum patient immediately following delivery.

Cardiac/ Circula.

CONDITIONS

Delivery

AGE: Childbearing years

LOA: N/A HR: N/A RR: N/A SBP: N/A

Other: Second stage labour and/or imminent birth

Umbilical Cord Management

AGE: Childbearing years

LOA: N/A HR: N/A RR: N/A SBP: N/A

Other: Cord complications **OR** if neonatal or maternal

resuscitation is required **OR** due to transport considerations

LOC

Pain/ Sed./ Nausea

Proced.

CBRNE & Special Event

Cert. Standard

External Uterine Massage

AGE: Childbearing years

LOA: N/A HR: N/A RR: N/A SBP: N/A

N/A

Other: Post-placental delivery

CONTRAINDICATIONS

Delivery

Umbilical Cord Management

N/A

References

External Uterine Massage

N/A

Airway/ Breath.

TREATMENT

Consider **Delivery**

Cardiac/ Circula.

LOC

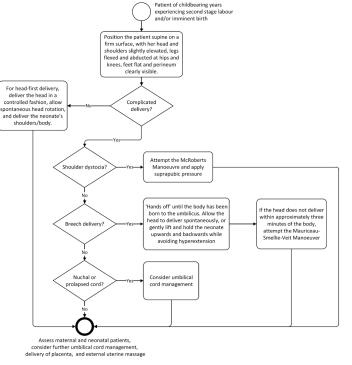
Pain/ Sed./ Nausea

Proced.

CBRNE & Special Event

Cert. Standard

References



Destinat. Guide.

Procedural Emergency Childbirth Medical Directive

Consider Umbilical Cord Management

If a cord prolapse is present, the fetal part should be elevated to relieve pressure on the cord. Assist the patient into a knee-chest position or exaggerated Sims position, and insert gloved fingers/hand into the vagina to apply manual digital pressure to the presenting part which is maintained until transfer of care in hospital.

If a nuchal cord is present and loose, slip cord over the neonate's head. Only if a nuchal cord is tight and cannot be slipped over the neonate's head, clamp and cut the cord, encourage rapid delivery.

Following delivery of the neonate, the cord should be clamped and cut immediately if neonatal or maternal resuscitation is required. Otherwise, after pulsations have ceased (approximately 2-3 minutes), clamp the cord in two places and cut the cord.

Consider External Uterine Massage

CLINICAL CONSIDERATIONS

If the patient presents with limb-presentation, do not attempt to push the limb back into the vagina; discourage the patient from pushing, cover the limb using a dry sheet to maintain warmth, and initiate transport as per the Load and Go Patient Standard of the BLS PCS.

If the labour if failing to progress, discourage the patient from pushing or bearing down during contractions.

If delivery has not occurred at scene within approximately ten minutes of initial assessment, consider transport in conjunction with the following:

- a. Patient assessment findings:
 - Lack of progression of labour
 - Multiple births expected;
 - iii. Neonate presents face-up;
 - iv Pre-eclampsia:
 - Presence of vaginal hemorrhage v
 - vi. Premature labour:
 - vii Primip:
- Distance to the closest appropriate receiving facility

When the placenta is delivered, inspect it for wholeness, place in a plastic bag from the OBS kit, label it with the maternal patient's name and time of delivery, and transport it with the maternal or neonatal patient. Delivery of the placenta should not delay transport considerations/initiation

Intro

Airway / Breath.

Cardiac / Circula.

LOC

Pain/ Sed./

Nausea

Proced.

CBRNE & Special Event

Cert. Standard

References

Airway/ Breath.

Cardiac/ Circula.

LOC

Pain/ Sed./ Nausea

Proced.

CBRNE & Special Event

Cert. Standard

References



Intentionally Left Blank

Intro

Airway / Breath.

Cardiac/ Circula.

LOC

Pain/ Sed./ Nausea

Proced.

CBRNE & Special Event

Cert. Standard

References

Intro Airway/ Breath. Cardiac/ Circula. LOC Pain/ Sed./ Nausea

Proced.

CBRNE & Special Event

Cert. Standard

References

Intentionally Left Blank

Destinat. Guide.

Procedural

CBRNE & Special Directives

CHEMICAL EXPOSURE & SPECIAL EVENT (AUX.)

Airway/ Breath.

Headache Medical Directive – AUXILIARY - SPECIAL EVENT

An Advanced Care Paramedic may provide the treatment prescribed in this auxiliary Medical Directive if authorized.

Cardiac/ Circula.

LOC/ Pain/

Nausea

Proced.

Indications

Uncomplicated headache conforming to the patient's usual pattern;

AND

Special event: a preplanned gathering with potentially large numbers of people and the Special Event Medical Directives have been preauthorized for use by the Medical Director.

Conditions

	Acetaminophen
Age	≥18 years
LOA	Unaltered
HR	N/A
RR	N/A
SBP	N/A
Other	N/A

CBRNE & Special Event

Contraindications

Acetaminophen

Acetaminophen use within previous 4 hours

Allergy or sensitivity to acetaminophen

Signs or symptoms of intoxication

References

Cert.

Standard

Treatment

Consider acetaminophen		
	Route	
	PO	
Dose	325-650 mg	
Max. single dose	650 mg	
Dosing interval	N/A	
Max. # of doses	1	

Consider release from care

Clinical Considerations

Advise patient that if the problem persists or worsens that they should seek further medical attention.

Intro

Airway / Breath.

Cardiac/ Circula.

LOC/ Pain/ Nausea

Proced.

CBRNE & Special Event

Cert. Standard

References

Airway/ Breath.

Minor Abrasions Medical Directive – AUXILIARY- SPECIAL EVENT

An Advanced Care Paramedic may provide the treatment prescribed in this auxiliary Medical Directive if authorized.

Cardiac/ Circula.

LOC/ Pain/

Nausea

Proced.

Indications

Minor abrasions;

AND

Special event: a preplanned gathering with potentially large numbers of people and the Special Event Medical Directives have been preauthorized for use by the Medical Director.

Conditions

	Topical Antibiotic
Age	N/A
LOA	Unaltered
HR	N/A
RR	N/A
SBP	N/A
Other	N/A

CBRNE & Special Event

Contraindications

Topical Antibiotic

Allergy or sensitivity to any of the components of the topical antibiotic

Cert. Standard

References

Treatment

Consider topical antibiotic

Consider release from care

Clinical Considerations

Advise patient that if the problem persists or worsens that they should seek further medical attention.

Airway/ Breath.

Cardiac/ Circula.

LOC/ Pain/ Nausea

Proced.

CBRNE & Special Event

Cert. Standard

References

Airway/ Breath.

Minor Allergic Reaction Medical Directive – AUXILIARY - SPECIAL EVENT

Cardiac/ Circula.

LOC/

Pain/

Nausea

An Advanced Care Paramedic may provide the treatment prescribed in this auxiliary Medical Directive if authorized.

Indications

Signs consistent with minor allergic reaction;

AND

Special event: a preplanned gathering with potentially large numbers of people and the Special Event Medical Directives have been preauthorized for use by the Medical Director.

Conditions

Diphenhydramine		
Age	≥18 years	
LOA	Unaltered	
HR	WNL	
RR	WNL	
SBP	Normotension	
Other	N/A	

Proced.

CBRNE & Special Event

Cert. Standard

References

Contraindications

Diphenhydramine

Allergy or sensitivity to diphenhydramine

Antihistamine or sedative use in previous 4 hours

Signs or symptoms of moderate to severe allergic reaction

Signs or symptoms of intoxication

Wheezing

Treatment

Consider diphenhydramine		
	Route	
	PO	
Dose	50 mg	
Max. single dose	50 mg	
Dosing interval	N/A	
Max. # of doses	1	

Consider release from care

Clinical Considerations

Advise patient that if the problem persists or worsens that they should seek further medical attention.

Intro

Airway/ Breath.

Cardiac/ Circula.

LOC/ Pain/ Nausea

Proced.

CBRNE & Special Event

Cert. Standard

References

Airway/ Breath.

Musculoskeletal Pain Medical Directive – AUXILIARY - SPECIAL EVENT

Cardiac/ Circula.

LOC/

Pain/

Nausea

An Advanced Care Paramedic may provide the treatment prescribed in this auxiliary Medical Directive if authorized.

Indications

Minor musculoskeletal pain;

AND

Special event: a preplanned gathering with potentially large numbers of people and the Special Event Medical Directives have been preauthorized for use by the Medical Director.

Conditions

Proced.

Acetaminophen

Age ≥18 years

LOA Unaltered

HR N/A

RR N/A

SBP N/A

Other N/A

CBRNE & Special Event

Contraindications

Cert. Standard

Acetaminophen
Acetaminophen use within previous 4
hours

References

Allergy or sensitivity to acetaminophen

Signs or symptoms of intoxication

Treatment

Consider acetaminophen		
	Route	
	PO	
Dose	325-650 mg	
Max. single dose	650 mg	
Dosing interval	N/A	
Max. # of doses	1	

Consider release from care

Clinical Considerations

Advise patient that if the problem persists or worsens that they should seek further medical attention.

Intro

Airway / Breath.

Cardiac/ Circula.

LOC/ Pain/ Nausea

Proced.

CBRNE & Special Event

Cert. Standard

References

Airway/ Breath.

Adult Nerve Agent Exposure Medical Directive

A Paramedic may provide the treatment prescribed in this Medical Directive if authorized.

Cardiac /

Exposure to a known or suspected nerve agent;

AND

Signs and symptoms of a cholinergic crisis.

Conditions

Indications

LOC/ Pain/ Nausea

Proced.

CBRNE & Special Event

Cert. Standard

References

	Atropine	
Age	≥18 years	Ī
LOA	N/A	
HR	N/A	
RR	N/A	
SBP	N/A	
Other	Suspected cholinergic	

Moderate Exposure

crisis

Any one of the following: vomiting, diarrhea, bronchospasm or bronchial secretions, shortness of breath or any known liquid exposure

Severe Exposure

Signs and symptoms of a moderate exposure and any one of the following: decreased LOA, paralysis, seizure or apnea

	Pralidoxime
Age	≥18 years
LOA	N/A
HR	N/A
RR	N/A
SBP	N/A
Other	Suspected cholinergic

Moderate Exposure

Any one of the following: vomiting, diarrhea, bronchospasm or bronchial secretions, shortness of breath or any known liquid exposure

Severe Exposure

Signs and symptoms of a moderate exposure and any one of the following: decreased LOA, paralysis, seizure or apnea



	Oblidantona
	Obidoxime
Age	≥18 years
LOA	N/A
HR	N/A
RR	N/A
SBP	N/A
Other	Suspected cholinergic crisis
	Moderate Exposure

Moderate Exposure Any one of the following:

Any one of the following: vomiting, diarrhea, bronchospasm or bronchial secretions, shortness of breath or any known liquid exposure

Severe Exposure

Signs and symptoms of a moderate exposure and any one of the following: decreased LOA, paralysis, seizure or apnea

Contraindications

Atropine

Allergy or sensitivity to atropine

Obidoxime

Allergy or sensitivity to obidoxime

	Diazepam
Age	≥18 years
LOA	N/A
HR	N/A
RR	N/A
SBP	N/A
Other	Suspected cholinergic crisis
	Moderate Exposure Any one of the following: vomiting, diarrhea, bronchospasm or bronchial secretions, shortness of breath or any known liquid exposure
	Severe Exposure Signs and symptoms of a moderate exposure and any one of the following: decreased LOA, paralysis,

Pralidoxime

seizure or apnea

Allergy or sensitivity to pralidoxime

Diazepam

Allergy or sensitivity to diazepam

Airway/ Breath.

Cardiac/ Circula.

LOC/ Pain/ Nausea

Proced.

CBRNE & Special Event

Cert. Standard

References

Treatment

Airway/ Breath.

Cardiac/ Circula.

LOC/ Pain/ Nausea

Proced.

CBRNE & Special **Event**

Cert. Standard

References

Consider Atropine						
	Moderate Exposure	Severe Exposure	Moderate Exposure	Severe Exposure	Moderate Exposure	Severe Exposure
	Route	Route	Route	Route	Route	Route
	IM	IM	Auto- injector	Auto- injector	IV (ACP only)	IV (ACP only)
Initial Dose	2 mg	6 mg	2.1 mg	6.3 mg	2 mg	6 mg
Subsequent doses	2 mg	2 mg	2.1 mg	2.2 mg	2 mg	2 mg
Dosing interval	5 min.	5 min.	5 min.	5 min.	5 min.	5 min.
Max # of doses	N/A	N/A	N/A	N/A	N/A	N/A

Consider Pralidoxime				
	Moderate Exposure	Severe Exposure	Moderate Exposure	Severe Exposure
	Route	Route	Route	Route
	IM	IM	Autoinjector	Autoinjector
Dose	600 mg	1,800 mg	600 mg	1,800 mg
Max. single dose	600 mg	1,800 mg	600 mg	1,800 mg
Dosing interval	N/A	N/A	N/A	N/A
Max # of doses	1	1	1	1

Consider	Ohidovima /	if not using	pralidoxime

	Moderate Exposure	Severe Exposure	Moderate Exposure	Severe Exposure
	Route	Route	Route	Route
	IM	IM	Autoinjector	Autoinjector
Dose	150 mg	450 mg	150 mg	450 mg
Max. single dose	150 mg	450 mg	150 mg	450 mg
Dosing interval	N/A	N/A	N/A	N/A
Max # of doses	1	1	1	1

Airway / Breath.

Cardiac / Circula.

LOC/ Pain/ Nausea

CBRNE &

Cert. Standard

Proced.

Special Event

References

Consider Diazepam

	Moderate Exposure	Severe Exposure
	Route	Route
	IM	Autoinjector
Dose	10 mg	10 mg
Max. single dose	10 mg	10 mg
Dosing interval	N/A	N/A
Max # of doses	1	1

Clinical Considerations

Only one of pralidoxime or obidoxime should be administered.

Administration of IV medications applies to ACPs only.

Do not delay IM administration if IV access is not already established.

Atropine should be administered prior to airway interventions if secretions are copious.

Subsequent doses of atropine are intended for patients showing signs of bronchial secretions and may be repeated as indicated until airway secretions are controlled.

Decontamination procedures must be integrated with antidote administration.

Airway/ Breath.

Cyanide Exposure Medical Directive

A Paramedic may provide the treatment prescribed in this Medical Directive if authorized.

Indications

Suspected exposure to cyanide with signs and symptoms of poisoning.

Cardiac / Conditions

Sodium Thiosulfate 25%			
Age	N/A		
LOA	Altered		
HR	N/A		
RR	N/A		
SBP	N/A		
Other	N/A		

	Hydroxocobalamin
Age	N/A
LOA	Altered
HR	N/A
RR	N/A
SBP	N/A
Other	N/A

Proced.

Special Event

LOC/ Pain/ Nausea

Contraindications

CBRNE & Allergy or sensitivity to Sodium
Thiosulfate 25%
Thiosulfate 25%

Hydroxocobalamin
Allergy or sensitivity to
Hydroxocobalamin

Cert. Standard

References

Treatment

Max. single dose

Dosing interval

Max. # of doses

Consider sodium thiosulfate 25%				
	Age	Age	l	
	<18 years	≥18 years	i	
	Route	Route	I.	
	IV infusion	IV infusion	ľ	

12.5g (50 ml of 25% solution)

N/A

1

Airway/ Breath.

Cardiac/ Circula.

LOC/ Pain/ Nausea

12.5g (50 ml of 25% solution)

N/A

1

Consider hydroxocobalamin ((if not using sodium thiosulfate 25%)
-----------------------------	---------------------------------------

	Age	Age
	<18 years	≥18 years
	Route	Route
	IV infusion	IV infusion
Dose	70 mg/kg over 30 min.	5 g over 15 - 30 min.
Max. single dose	5 g	5 g
Dosing interval	N/A	N/A
Max. # of doses	1	1

Proced.

CBRNE & Special Event

zvent

Cert. Standard

References

Destinat.

Clinical Considerations

Hydroxocobalamin must be reconstituted with 200 ml normal saline prior to use.

Hydroxocobalamin Dosing Chart

Airway/ Breath.

Cardiac/ Circula.

LOC/ Pain/ Nausea

Proced.

CBRNE & Special Event

Cert. Standard

References

,			
	Dose	Concentration	Volume of Administration
5	70 mg/kg	25 mg/ml	14 ml
10	70 mg/kg	25 mg/ml	28 ml
15	70 mg/kg	25 mg/ml	42 ml
20	70 mg/kg	25 mg/ml	56 ml
25	70 mg/kg	25 mg/ml	70 ml
30	70 mg/kg	25 mg/ml	84 ml
35	70 mg/kg	25 mg/ml	98 ml
40	70 mg/kg	25 mg/ml	112 ml
>40 kg	5 g	25 mg/ml	200 ml
30 35 40	70 mg/kg 70 mg/kg 70 mg/kg	25 mg/ml 25 mg/ml 25 mg/ml	84 ml 98 ml 112 ml

Hydrofluoric (HF) Acid Exposure Medical Directive

A Paramedic may provide the treatment prescribed in this Medical Directive if authorized.

Indications

Exposure to vapour and/or liquid hydrofluoric acid (HF);

AND

Exhibits signs and symptoms of HF poisoning.

Conditions

Calcium Gluconate				
Age	N/A			
LOA	N/A			
HR	N/A			
RR	N/A			
SBP	N/A			
Other	N/A			

Topic	al Anaesthetic Eye Drops
Age	N/A
LOA	N/A
HR	N/A
RR	N/A
SBP	N/A
Other	N/A

Contraindications

Calcium Gluconate

Allergy or sensitivity to Calcium Gluconate

Topical Anaesthetic Eye Drops

Allergy or sensitivity to local anaesthetics

Intro

Airway/ Breath.

Cardiac/ Circula.

LOC/ Pain/ Nausea

Proced.

CBRNE & Special Event

Cert. Standard

References

Destinat.

Treatment

Airway/ Breath.

Cardiac/

LOC/ Pain/ Nausea

Proced.

CBRNE & Special Event

Cert. Standard

Consider calcium gluconate					
,	Inhalation exposure	Skin exposure			
	Concentration	Concentration			
	10% solution	2.5% gel			
	Route	Route			
	NEB	TOP			
Dose	100 mg	N/A			
Max Single Dose	100 mg	N/A			
Dosing Interval	N/A	Immediate			
Max # of doses	1	N/A			

Consider topical anaesthetic eye drops				
	Eye exposure			
	Route			
	TOP			
Dose	2 gtts/eye			
Max Single Dose	2 gtts/eye			
Dosing Interval	10 min			
Max # of doses	N/A			

Clinical Considerations

For skin contact, ensure thorough irrigation prior to treatment.

For eye exposure remove patient's contact lenses, if applicable, prior to initiating treatment. Use anaesthetic eye drops for comfort and then irrigate eyes with normal saline for at least 15 minutes.

References

Pediatric Nerve Agent Exposure Medical Directive

A Paramedic may provide the treatment prescribed in this Medical Directive if authorized.

Indications

Exposure to a known or suspected nerve agent.

Conditions

Atropine				
Age	<18 years			
LOA	N/A			
HR	N/A			
RR	N/A			
SBP	N/A			
Other	Suspected cholinergic crisis			
	Any one of the following: vomiting, diarrhea, bronchospasm or bronchial secretions, shortness of breath, decreased LOC, paralysis, seizure, apnea or any			

known liquid exposure

	Diazepam
Age	<18 years
LOA	N/A
HR	N/A
RR	N/A
SBP	N/A
Other	Suspected cholinergic crisis
	Any one of the following: vomiting, diarrhea, bronchospasm or bronchial secretions, shortness of breath, decreased LOC, paralysis, seizure, apnea or any known liquid exposure

Airway/ Breath.

Cardiac/ Circula.

LOC/ Pain/ Nausea

Proced.

CBRNE & Special Event

Cert. Standard

References

Destinat.

Airway/ Breath.

Cardiac/ Circula.

LOC/ Pain/ Nausea

Proced.

CBRNE & Special Event

Cert. Standard

References

Destinat.

Pralidoxime				
Age	<18 years			
LOA	N/A			
HR	N/A			
RR	N/A			
SBP	N/A			
Other	Suspected cholinergic crisis			
	Any one of the following; vomiting, diarrhea, bronchospasm or bronchial secretions, shortness of breath, decreased LOC, paralysis, seizure, apnea or any known liquid exposure			

Obidoxime				
<18 years				
N/A				
Suspected cholinergic crisis				
Any one of the following; vomiting, diarrhea, bronchospasm or bronchial secretions, shortness of breath, decreased LOC, paralysis, seizure, apnea or any known liquid exposure				

Contraindications

Atropine

Allergy or sensitivity to atropine

Pralidoxime

Allergy or sensitivity to pralidoxime

Diazepam

Allergy or sensitivity to diazepam

Obidoxime

Allergy or sensitivity to obidoxime

Treatment

Consider Atropine					ı
	Weight	Weight	Weight	Weight	i
	<10 kg	<10 kg	≥10 kg to <40 kg	≥10 kg to <40 kg	_
	Route	Route	Route	Route	Ī
	IV (ACP only)	IM	IV (ACP only)	IM	_
Dose	0.5 mg	0.5 mg	1 mg	1 mg	Ī
Max. single dose	0.5 mg	0.5 mg	1 mg	1 mg	-
Dosing interval	5 min.	5 min.	5 min.	5 min.	Ī
Max. # of doses	N/A	N/A	N/A	N/A	-
					-

Consider Diazepam					
	Weight	Weight	Weight	Weight	
	<10 kg	<10 kg	≥10 kg to <40 kg	≥10 kg to <40 kg	
	Route	Route	Route	Route	
	IV (ACP only)	IM	IV (ACP only)	IM	
Dose	2 mg	2 mg	0.2 mg/kg	0.2 mg/kg	
Max. single dose	2 mg	2 mg	8 mg	8 mg	
Dosing interval	N/A	N/A	N/A	N/A	
Max. # of doses	1	1	1	1	

Airway/ Breath.

Cardiac/ Circula.

LOC/ Pain/ Nausea

Proced.

CBRNE & Special Event

Cert. Standard

References

Airway / Breath.

Cardiac / Circula.

LOC/ Pain/ Nausea

Proced.

CBRNE & Special **Event**

Cert. Standard

References

Consider Pralidoxime					
	Weight	Weight	Weight	Weight	
	<10 kg	<10 kg	≥10 kg to <40 kg	≥10 kg to <40 kg	
	Route	Route	Route	Route	
	IV (ACP only)	IM	IV (ACP only)	IM	
Dose	15 mg/kg	15 mg/kg	15 mg/kg	15 mg/kg	
Max. single dose	150 mg	150 mg	600 mg	600 mg	
Dosing interval	60 min.	60 min.	60 min.	60 min.	
Max. # of doses	2	2	2	2	

Consider Obidoxime (if not using pralidoxime)			
	Weight	We	

	Weight	Weight	Weight	Weight
	<10 kg	<10 kg	≥10 kg to <40 kg	≥10 kg to <40 kg
	Route	Route	Route	Route
	IV (ACP only)	IM	IV (ACP only)	IM
Dose	8 mg/kg	8 mg/kg	8 mg/kg	8 mg/kg
Max. single dose	80 mg	80 mg	320 mg	320 mg
Dosing interval	N/A	N/A	N/A	N/A
Max. # of doses	1	1	1	1

Clinical Considerations

Only one of pralidoxime or obidoxime should be administered.

Administration of IV medications applies to ACPs only

Do not delay IM administration if IV access is not already established. Atropine should be administered prior to airway interventions if secretions are copious.

Subsequent doses of atropine are intended for patients showing signs of bronchial secretions and may be repeated as indicated until airway secretions are controlled.

Decontamination procedures must be integrated with antidote administration.

Destinat. Guide.

CBRNE Pediatric Nerve Agent Exposure Medical Directive

Intentionally Left Blank

Intro

Airway/ Breath.

Cardiac/ Circula.

LOC/ Pain/ Nausea

Proced.

CBRNE & Special Event

Cert. Standard

References

Airway / Breath.

Symptomatic Riot Agent Exposure Medical Directive

A Paramedic may provide the treatment prescribed in this Medical Directive if authorized.

Cardiac / Circula.

Indications

Known or suspected exposure to a riot agent with signs and symptoms of a riot agent exposure.

Conditions

LOC/ **Topical Anaesthetic Eye Drops** Pain/ Age N/A Nausea LOA N/A HR N/A N/A RR Proced. N/A SBP

CBRNE & Special

Event

Contraindications

Other

N/A

Topical Anaesthetic Eye Drops

Allergy or sensitivity to local anaesthetics

Cert. Standard

References

Treatment

Consider topical anaesthetic eye drops				
	Route			
	TOP			
Dose	2 gtts/eye			
Max. single dose	2 gtts/eye			
Dosing interval	10 min			
Max. # of doses	N/A			

Clinical Considerations

For skin or mucous membrane contact, ensure thorough irrigation.

For eye exposure, remove patient's contact lenses if applicable prior to initiating treatment. Use anaesthetic eye drops for comfort and then irrigate eyes with normal saline for at least 15 minutes.

Airway/ Breath.

Cardiac/ Circula.

LOC/ Pain/ Nausea

Proced.

CBRNE & Special Event

Cert. Standard

References

Airway/ Breath.

Cardiac/ Circula.

LOC/ Pain/ Nausea

Proced.

CBRNE & Special Event

Cert. Standard

References

Destinat. Guide.

Intentionally Left Blank

Airway/ Breath.

Cardiac/ Circula.

LOC/ Pain/ Nausea

Proced.

CBRNE & Special Event

Cert. Standard

References

Intro Airway/ Breath. Cardiac/ Circula. LOC/ Pain/ Nausea Intentionally Left Blank Proced. **CBRNE &** Special **Event** Cert. Standard References Destinat.

Certification Standard

Airway/ Breath.

Preamble

All Paramedics shall obtain and maintain the qualifications required by the Ambulance Act. This document sets out the requirements and processes related to Certification.

Cardiac/

LOC/ Pain/

Nausea

Definitions

Terms defined in the *Ambulance Act* and Ontario Regulation 257/00 shall have the same meaning in this Certification Standard and the following terms have the following meanings:

"Authorization"

means written approval to perform Controlled Acts and other advanced medical procedures requiring medical oversight of a Medical Director;

"Business Day"

means any working day, Monday to Friday inclusive, excluding statutory and other holidays, namely: New Year's Day; Family Day; Good Friday; Easter Monday; Victoria Day; Canada Day; Civic Holiday; Labour Day; Thanksgiving Day; Remembrance Day; Christmas Day; Boxing Day and any other day on which the Province has elected to be closed for business:

Proced.

"Certification"

means the process by which Paramedics receive Authorization from a Medical Director to perform Controlled Acts and other advanced medical procedures in accordance with the ALS PCS;

CBRNE & Special Event

"Continuing Medical Education (CME)"

means a medical education program and confirmation of its successful completion as approved by the Regional Base Hospital Program (RBHP);

"Consolidation"

means the process by which a condition is placed on a Paramedic's Certification restricting their practice to working with another Paramedic with the same or higher level of qualification (i.e. Certification);

Cert. Standard

"Controlled Act"

means a Controlled Act as set out in subsection 27(2) of the Regulated Health Professions Act, 1991;

References

Destinat. Guide.

Research Trial Standard

"Critical Omission or Commission"

means the performance of a Controlled Act or other advanced medical procedure listed in the ALS PCS that a Paramedic is not authorized to perform; or an action or lack of action, including the performance of a Controlled Act or other advanced medical procedure listed in the ALS PCS, by the Paramedic that has negatively affected or has the potential to negatively affect patient morbidity or mortality, with a potentially life, limb or function threatening outcome:

Airway/ Breath.

"Deactivation"

means the temporary revocation, by the Medical Director, of a Paramedic's Certification;

Cardiac/ Circula.

"Decertification"

means the revocation, by the Medical Director, of a Paramedic's Certification;

LOC/ Pain/ Nausea

"Director"

means a person who holds that position within the Emergency Health Regulatory and Accountability Branch (EHRAB) of the Ministry of Health and Long-Term Care (MOHLTC);

Proced.

"Employer"

means an ambulance service operator certified to provide ambulance services as defined in the Ambulance Act:

means an action or lack of action, including the performance of a Controlled Act or other advanced

medical procedure listed in the ALS PCS, by the Paramedic that has negatively affected or has the potential to negatively affect patient morbidity without a potentially life, limb or function threatening

outcome:

"Medical Director"
means a physician designated by a RBH as the Medical Director of the RBHP;

CBRNE & Special Event

"Minor Omission or Commission"

"Major Omission or Commission"

means an action or lack of action, including the performance of a Controlled Act or other advanced medical procedure listed in the ALS PCS, by the Paramedic that may have negatively affected patient care in a way that would delay care to the patient or lengthen the patient's recovery period, but has not negatively affected patient morbidity;

Cert. Standard

"Ontario Base Hospital Group (OBHG) Executive"

means a provincial body comprised of representatives from RBHPs as defined in the Terms of Reference for OBHG Executive and approved by the MOHLTC;

References

Emergency Health Regulatory and Accountability Branch, Ontario Ministry of Health and Long-Term Care

"Paramedic"

Airway / Breath.

means a paramedic as defined in subsection 1(1) of the Ambulance Act, and for purposes of this Standard a reference to the term includes a person who is seeking Certification as a Paramedic, where applicable;

"Paramedic Practice Review Committee (PPRC)"

is a committee that performs an independent, external advisory role, providing information and expert opinion to the Medical Director on issues related to Paramedic practice when the Medical Director is considering Decertification of a Paramedic:

Cardiac / Circula.

Pain/

Nausea

Proced.

"Patient Care Concern"

means a Critical Omission or Commission, Major Omission or Commission, or Minor Omission or Commission:

"Reactivation" LOC/

means the reinstatement of a Paramedic's Certification after a period of Deactivation;

"Regional Base Hospital (RBH)"

means a base hospital as defined in subsection 1(1) of the Ambulance Act, and provides an RBHP pursuant to an agreement entered into with the MOHLTC:

"Regional Base Hospital Program (RBHP)"

means a base hospital program as defined in subsection 1(1) of the Ambulance Act:

"Remediation"

means a customized plan by the RBHP to address a Patient Care Concern or to address any concerns identified during Certification, including a failure to meet a requirement for the maintenance of Certification:

"Senior Field Manager"

means a person who holds that position within the EHSB of the MOHLTC, and for the purposes of this Standard a reference to the term means the relevant Senior Field Manager responsible for the applicable RBHP.

Cert. Standard

CBRNE &

Special

Event

References

Processes

Certification

A Medical Director may certify a Paramedic to perform Controlled Acts and other advanced medical procedures listed in the ALS PCS. A Medical Director may stipulate other requirements relating to Paramedic Certification. The Medical Director shall communicate such requirements to the Paramedic and the Employer in writing. The Medical Director shall notify the Paramedic and Employer within three (3) Business Days of the decision with respect to Certification as to whether the Paramedic was successful or not in attaining his or her Certification.

Consolidation

The Medical Director shall require Consolidation on all new Certifications¹. A Medical Director may require Consolidation with respect to a Paramedic's Certification where the Paramedic is returning to practice, a Patient Care Concern has been identified in respect of the Paramedic, or as identified in the Paramedic's customized plan for Remediation. Consolidation provides for the opportunity to acquire more skills and confidence while ensuring that a support mechanism is in place for the Paramedic. The Medical Director shall determine the requirements for the Consolidation, which include the presence of another Paramedic, the level of qualification of that other Paramedic, and the restrictions of the Paramedic's practice in relation to the presence of that other Paramedic. The Medical Director, in consultation with the Employer, shall determine the duration for the Consolidation. However, the duration for Consolidation on all new Certifications shall be a minimum of 36 hours for a PCP and a minimum of 168 hours for an ACP or CCP. The Medical Director shall provide notice of Consolidation and the requirements thereof in writing to the Paramedic and Employer within two (2) Business Days. Any changes to the Consolidation by the Medical Director shall be communicated to the Paramedic and Employer immediately and any changes to the requirements thereof shall be provided in writing as soon as possible.

Responding to a Patient Care Concern

The RBHP shall assess all matters regarding patient care to determine whether or not there is a Patient Care Concern and the Employer shall assist where required. Where a matter regarding patient care is identified by the Employer that may be a Patient Care Concern, the Employer shall notify the RBHP as soon as possible.

Where the Patient Care Concern is a Minor Omission or Commission the RBHP shall notify the Paramedic and Employer by aggregate reports provided semi-annually. Where the Patient Care Concern is a Major Omission or Commission, a Critical Omission or Commission, or a repetition of Minor Omissions or Commissions the RBHP shall immediately notify the Paramedic and Employer of the Patient Care Concern and provide notice in writing as soon as possible. The notice in writing

Airway/ Breath.

Cardiac/

LOC/ Pain/ Nausea

Proced.

CBRNE & Special Event

Cert. Standard

References

¹ See New Certification process

Emergency Health Regulatory and Accountability Branch, Ontario Ministry of Health and Long-Term Care

shall indicate that the Patient Care Concern is being considered to determine whether the Paramedic will be subject to Remediation, Deactivation or Decertification.

Airway/ Breath.

Remediation

A Medical Director may require the Paramedic to receive Remediation. The customized plan in the Remediation shall identify the concern, the remedial action to be followed, and the objectives to be achieved. The plan shall include a specific timeframe in which the Paramedic must successfully complete the Remediation. The RBHP shall develop the plan, in consultation with the Employer as necessary, as soon as possible. Once developed, the RBHP shall provide the written plan to the Paramedic and Employer. Any changes to the plan by the RBHP shall be communicated to the Paramedic and Employer immediately and the updated written plan shall be provided as soon as possible. The Medical Director shall notify the Paramedic and Employer in writing within three (3) Business Days of the successful completion of the Remediation.

Cardiac/ Circula.

Nausea

Proced.

Deactivation

LOC/ A Medical Direct

 $A\ Medical\ Director\ may\ deactivate\ a\ Paramedic's\ Certification\ for\ which\ the\ Paramedic\ has\ received\ Authorization.$

Deactivation may occur as a result of:

- 1. a Patient Care Concern;
- failure to respond to the RBHP's requests for feedback or interviews regarding a Critical Omission or Commission, Major Omission or Commission or Minor Omission or Commission within a reasonable period of time as specified by the RBHP:
- failure to successfully complete Remediation;
- misconduct related to Certification (e.g. falsification of documentation, failure to disclose previous Deactivations and Decertifications, including practice in other jurisdictions):
- repeated Deactivations in similar clinical areas; or
- failure to meet the requirements for maintenance of Certification.

The Medical Director shall immediately notify the Paramedic, Employer, the Senior Field Manager and all other RBHPs of a Deactivation. The Medical Director shall provide a brief written reason for the Deactivation to the Paramedic, Employer, the Senior Field Manager and all other RHBPs as soon as possible.

Cert. Standard

CBRNE &

Special

Event

Following a Deactivation, the Medical Director shall determine whether the requirements for Remediation or the requirements for maintenance of Certification have been met, as the case may be, at which time the Medical Director shall either proceed with Reactivation or Decertification. The Remediation and Reactivation process shall be completed as soon as possible; however it shall not exceed ninety (90) consecutive days in length. Where the Medical Director has proceeded with Reactivation, the Medical Director shall immediately notify the Paramedic. Employer, the Senior Field Manager, and all other RBHPs of the Reactivation.

References

Decertification

A Medical Director shall revoke a Paramedic's Certification where that person is no longer employed or retained as a volunteer by an Employer and that person shall be deemed to have undergone Decertification and the PPRC process does not apply. In all other circumstances, a Medical Director shall not proceed with a Decertification unless: (i) a PPRC has been convened and has provided its written recommendations to the Medical Director and the Paramedic; or (ii) the Paramedic has waived the PPRC process in writine.

Airway/ Breath.

The Medical Director shall immediately notify the Paramedic, Employer, the Senior Field Manager and all other RBHPs of their decision to either proceed with Reactivation or Decertification of the Paramedic. Where the Medical Director proceeds with Decertification, they shall provide a written explanation to the Paramedic, outlining the reasons for Decertification. The Medical Director shall provide a brief written explanation confirming the reason for the Decertification to the Employer, the Senior Field Manager and all other RHBPs as soon as possible.

Cardiac/ Circula.

New Certification

The following requirements apply with respect to Paramedies who are seeking Certification from an RBHP and who are not currently certified at that level by another RBHP, including Paramedies who have been previously certified in Ontario.

The Paramedic shall be employed or retained by an Employer.

- The Paramedic shall complete a form provided by the RBHP that includes the following:
 - a list of all RBHPs or other certifying bodies under which the Paramedic has previously received Certification within the ten (10) year period immediately preceding the application;
 - a declaration of the dates of all previous Deactivations and/or Decertifications that have previously occurred at all other RBHPs or other certifying bodies² within the ten (10) year period immediately preceding the amplication; and
 - written permission for the prospective RBHP to obtain information in writing from other employers, other physicians, other programs, etc. regarding the Paramedic's previous practice.
- The Paramedic shall successfully complete an evaluation by the RBHP and any orientation and training required by the RBHP. The evaluation may include:
 - a. an assessment of knowledge and skills;
 - scenario evaluation; and
 - c. oral interview or clinical evaluation with the Medical Director or designate.

Upon meeting the above requirements, for new Certification, the Medical Director shall certify the Paramedic and require a condition of Consolidation on the Paramedic's Certification.

Nausea

LOC/ Pain/

Proced.

CBRNE & Special Event

Cert. Standard

References

Destinat.

² Or a declaration of dates when certification was denied, revoked, suspended or under review as other certifying bodies may not use the terms Deactivation and Decertification

Cross Certification

Airway/ Breath.

Cardiac /

Circula.

LOC/

Pain/

Nausea

The following requirements apply with respect to Paramedics who are already certified and who are seeking Certification by a Medical Director in another RBHP.

- The Paramedic shall be employed or retained by an Employer within the specified catchment area.
- The Paramedic shall complete a form provided by the RBHP that includes the following:
 - a list of all RBHPs under which the Paramedic has received Certification within the ten (10) year period immediately preceding the application;
 - a declaration of the dates of all previous Deactivations and/or Decertifications that have occurred within the ten (10) year period immediately preceding the application;
 - c. status of all current Certifications from all RBHPs; and
 - d. written permission for the prospective RBHP to obtain information in writing from other physicians, other programs, etc. regarding the Paramedic's previous practice.
 - The Paramedic shall successfully complete an evaluation by the RBHP and any orientation and training required by the RBHP. The evaluation may include:
 - a. an assessment of knowledge and skills;
 - b. scenario evaluation; and
 - c. oral interview or clinical evaluation with the Medical Director or designate.

Upon meeting the above requirements for Cross Certification, the Medical Director shall certify the Paramedic.

Proced.

CBRNE &

Special

Event

Cert.

Standard

Maintenance of Certification

The following requirements apply with respect to Paramedics regarding the maintenance of Certification.

- The Paramedic shall demonstrate competency in the performance of Controlled Acts and other advanced medical procedures, compliance with the ALS PCS, and the provision of patient care at the Paramedic's level of Certification. Competency and compliance shall be determined by the Medical Director and may include chart audits, field evaluations, and RBHP patch communication review.
- The Paramedic shall not have an absence from providing patient care that exceeds ninety (90) consecutive days.
- The Paramedic shall either.
 - a. provide patient care to a minimum of ten (10) patients per year whose care requires assessment and management at the Paramedic's level of Certification, or
 - where a Paramedic is unable to assess and manage the minimum of ten (10) patients per year, demonstrate alternate experience, as approved by the Medical Director, that may involve 1 or more of the following:
 - i. other patient care activities;
 - ii additional CME:

References

- iii. simulated patient encounters; and
- iv. clinical placements.
- The Paramedic shall complete at least 1 evaluation per year at the appropriate level of Certification, which may include: an assessment of knowledge and evaluation of skills; scenarios; and on-line learning and evaluation.
- 5. The Paramedic shall complete a minimum of CME hours per year as follows: eight (8) hours for PCPs, twelve (12) hours for PCP Flight, twenty-four (24) hours for ACPs³, and seventy-two (72) hours for ACP Flight and CCP. CME hours include hours completed as part of an evaluation required by paragraph 4.

Upon meeting the above requirements for maintenance of Certification, the Medical Director shall certify the Paramedic.

Paramedic Practice Review Committee (PPRC)

The PPRC is convened by another RBHP through the OBHG Executive Chair to perform an independent, external advisory role, providing information and expert opinion to the affected Medical Director on issues related to Paramedic practice when a Medical Director is considering Decertification of a Paramedic following Deactivation. When the RBHP is engaged for the purposes of a PPRC process the RBHP is termed the "host RBHP". The parties to the PPRC process are the affected Medical Director and the Paramedic who is subject of the consideration of Decertification.

Membership

The members of the PPRC shall be:

- the host RBHP Manager/Director, who will act as Chair;
- · host Medical Director; and
- two (2) Peer Paramedics.

Selection of Peer Paramedics: One (1) peer Paramedic shall be selected by the host RBHP and one (1) peer Paramedic by the affected Paramedic from a pre-identified group of eligible Paramedics. All members of this group shall:

- hold Certification from the host RBHP for the preceding twelve (12) months at the same level
 or higher as the Paramedic who is subject of the consideration of Decertification; and
- not have any operational relationship or personal relationship with the affected RBHP, Medical Director, or the Paramedic:

Airway/ Breath.

Cardiac/

LOC/ Pain/ Nausea

Proced.

CBRNE & Special Event

Cert. Standard

References

With respect to an ACP whose Certification has been for a period of less than a year and who has completed a minimum of eight (8) hours of CME, the Medical Director shall proportionally adjust the remaining required CME hours.

Emergency Health Regulatory and Accountability Branch, Ontario Ministry of Health and Long-Term Care

Intro

Confidentiality: All members of the PPRC shall keep confidential all information obtained during the PPRC process.

Airway/ Breath.

Recommendations

The PPRC shall provide written recommendations to the Medical Director who is considering Decertification of a Paramedic. The recommendation of the PPRC shall be made by consensus. The recommendation rendered by the PPRC is not subject to appeal or other challenge, and is not binding on the affected Medical Director. The affected Medical Director is responsible for making the final decision with respect to the Decertification of the affected Paramedic.

Cardiac/ Circula.

LOC/

Pain/

Nausea

Proced.

CBRNE &

Special

Event

Cert.

Standard

PPRC Process

- The affected Medical Director shall notify the OBHG Executive Chair that a PPRC is required regarding a consideration to proceed with the Decertification of a Paramedic.
- If the OBHG Executive Chair is employed by the affected RBHP, they shall send the request to the OBHG Executive Vice Chair. (All subsequent references to the "OBHG Executive Chair" shall be references to the OBHG Executive Vice Chair, as amplicable.)
- The OBHG Executive Chair shall ensure that the PPRC adheres to all established times lines in the process by communicating directly with the PPRC Chair.
- 4. The OBHG Executive Chair shall select an appropriate host RBHP.
- The OBHG Executive Chair shall provide notice to the affected Medical Director and Paramedic, in a format set out in Appendix A, that a PPRC has been convened to review the case.
- The affected Medical Director and Paramedic shall provide any written submissions to the OBHG Executive Chair within fifteen (15) Business Days of receiving notice that a PPRC has been convened.
- Submissions shall be sent via courier requiring signature of receipt, registered mail, fax (with confirmation) or email (with confirmation).
- The OBHG Executive Chair shall provide a copy of each party's submission to the other party within five (5) Business Days.
- Both parties shall have the opportunity to respond to the original submissions within fifteen (15) Business Days of their receipt.
- The OBHG Executive Chair shall provide a copy of all submissions to the affected Paramedic, Medical Director and four (4) copies to the PPRC Chair.
- 11. The PPRC Chair shall provide copies of the submissions to the other members of the PPRC.
- 12. The PPRC shall not begin its review until receipt of all submissions.
- 13. If clarification of an issue or information regarding applicable standards or legislation is required, the PPRC Chair shall request the clarification or information in writing from the relevant party. The response to the request shall be provided to the PPRC Chair and the other party in writing, within ten (10) Business Days of the request.
- 14. The PPRC Chair shall provide a copy of the response to OBHG Executive Chair.
- 15. The PPRC shall review the submissions and any responses within fifteen (15) Business Days from receipt of the full submission. If an extension is required the request will be made to the OBHG Executive Chair. The PPRC will render a written recommendation containing the

References

supporting rationale, within ten (10) Business Days of the final review meeting and submit it to the OBHG Executive Chair.

16. The OBHG Executive Chair shall send a copy of the final recommendation to both parties.

Airway/ Breath.

Cardiac/ Circula.

LOC/ Pain/ Nausea

Proced.

CBRNE & Special Event

Cert. Standard

References

Airway/ Breath.

Appendix A - Paramedic Practice Review Committee Letter

<<Date>>

Cardiac/ Circula.

A Paramedic Practice Review Committee (PPRC) has been convened to review <
brief details of case/incident>>.

LOC/ Pain/ Nausea The PPRC is convened by another RBHP through the OBHG Executive Chair to perform an independent, external advisory role, providing information and expert opinion to the affected Medical Director in issues related to Paramedic practice when a Medical Director is considering Decertification of a Paramedic following Deactivation. When the RBHP is engaged for the purposes of a PPRC process the RBHP is termed the "host RBHP". The affected Medical Director shall not proceed with Decertification unless a PPRC has been convened and has provided its written recommendations to the affected Medical Director and the Paramedic.

Proced.

Recommendations

CBRNE & Special Event

Cert. Standard The PPRC shall provide written recommendations, including supporting rationale, to the Medical Director regarding the consideration to decertify a Paramedic. The recommendation of the PPRC shall be made by consensus. The recommendation rendered by the PPRC is not subject to appeal or other challenge, and is not binding on the affected Medical Director. The affected Medical Director is responsible for making the final decision with respect to the Decertification of the affected Paramedic.

_

Membership
<<Medical Director>>

<< Regional Base Hospital Program Manager/Director>>

<<Peer Paramedic>>

<< Peer Paramedic>>

References

Process:

- The affected Medical Director shall notify the OBHG Executive Chair that a PPRC is required regarding a consideration to proceed with the Decertification of a Paramedic.
- The OBHG Executive Chair shall select an appropriate host RBHP and provide notice to both parties that a PPRC has been convened to review the case.
- Both parties shall provide any written submissions to the OBHG Executive Chair within fifteen (15) Business Days of receiving notice that a PPRC has been convened.
- The OBHG Executive Chair shall provide a copy of each party's submission to the other party
 within five (5) Business Days and both parties shall have the opportunity to respond to the
 original submissions within fifteen (15) Business Days of their receipt.
- The OBHG Executive Chair shall provide a copy of all submissions to both parties and four (4)
 copies to the PPRC Chair to distribute to the other members of the PPRC. The PPRC shall begin
 its review once all submissions are received.
- If clarification of an issue or information regarding applicable standards or legislation is required, the PPRC Chair shall request the clarification or information in writing from the relevant party.
 The response to the request shall be provided to the PPRC Chair and the other party in writing, within ten (10) Business Days of the request.
- The PPRC shall review the submissions and any responses within fifteen (15) Business Days from receipt of the full submission. If an extension is required the request will be made to the OBHG Executive Chair.
- The PPRC will render a written recommendation containing the supporting rationale, within ten (10) Business Days of the final review meeting and submit it to the OBHG Executive Chair.
- The OBHG Executive Chair shall send a copy of the final recommendation to both parties.

Airway/ Breath.

Cardiac/ Circula.

LOC/ Pain/ Nausea

Proced.

CBRNE & Special Event

Cert. Standard

References

Research Trial Standard

MOH may, at its discretion, approve research trials that include patient care practices that are different from those otherwise set out in the Standards.

A paramedic properly enrolled in an approved research trial shall:

- determine whether a patient may be treated in accordance with a research trial, only
 if the following conditions have been met:
 - MOH has approved the patient care practices set out in the research trial as an alternate standard than to those set out in the Standards;
 - The research trial has been approved by a Research Ethics Board (REB) that:
 - abides by and is consistent with the version of the Tri-Council Policy Statement on Ethical Conduct for Research Involving Humans current at the time of submission, and
 - meets the requirements for an REB set out in section 15 of O. Reg. 329/04 made under PHIPA, and

Guideline

Recall section 44 of PHIPA, which includes provisions related to personal health information and researchers.

- c. The research trial has been reviewed and supported in writing by the Ontario Base Hospital Group Medical Advisory Committee;
- obtain the appropriate patient consent for participation in the research trial; and

Guideline

Recall paragraph 11 of the General Measures Standard of the Basic Life Support Patient Care Standards, which specifies that the paramedic shall also obtain consent for patient care as per the Health Care Consent Act. 1996 (Ontario)

3. where authorized, provide care in accordance with the approved research trial.

Cardiac/ Circula.

Airway/ Breath.

LOC/ Pain/ Nausea

Proced.

CBRNE & Special Event

Cert. Standard

References

References

Airway/ Breath.

Cardiac/ Circula.

LOC

Pain/ Sed./ Nausea

Proced.

CBRNE & Special Event

Cert. Standard

References

Anticoagulation Cheat-sheet

Heparins (low molecular weight)

Fragmin (dalteparin) Lovenox (enoxaparin)

Standard anticoagulants

Warfarin (coumadin)

Novel anticoagulants

Pradaxa (dabigatran) Eliquis (apixaban)

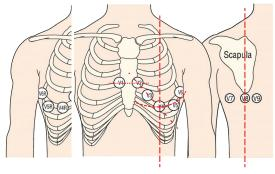
Liiquis (apixabaii)

Xarelto (rivaroxaban)

Daily Dose ASA is **NOT a contraindication** when giving
an NSAID

Anticoagulation Therapy

High risk for bleeding.
Consider FTTS where appropriate.



Placement Locations:

V1 - Right parasternally, 4th intercostal space

V2 - Left parasternally, 4th intercostal space

V3 - Directly between V2 & V4

V4 - 5th intercostal space, left mid-clavicular line

V5 - Directly between V4 & V6

V6 - Left mid-axillary line, same plane as V6

V7 - Posterior axillary line, same plane as V4

V8 - Mid-scapular line, same plane as V4

V9 - Left paravetebral area, same plane as V4

V4R - 5th intercostal space, right mid-clavicular line

V5R - Directly between V4R & V6R

V6R - Right mid-axillary line, same plane as V4R

LA - Left Arm, avoiding thick muscle or bone

RA - Right Arm, same position as LA (Left Arm)

LL - Left Leg, avoiding thick muscle or bone, below hip

RL - Right Leg, same position as LL (Left Leg)



Intro

Airway/ Breath.

Cardiac /

LOC

Pain/ Sed./ Nausea

Proced.

CBRNE & Special Event

Cert. Standard

References

Airway/ Breath.

Circula.

LOC

Pain/ Sed./ Nausea

Proced.

CBRNE & Special Event

Cert. Standard

References

Destinat.

ASSOCIATED LEADS LEAD I ΔVR VI V4 HIGH LATERAL HIGH LATERAL SEPTAL ANTERIOR LEAD II AVL V2 V₅ HIGH LATERAL INFFRIOR LOW LATERAL **LEAD III** V3 V₆ AVF **INFERIOR** INFERIOR ANTERIOR LOW LATERAL

ECG criteria for STEMI:

- Patient is ≥ 18 years of age
- Time from onset of current episode of pain is <12 hours
- Chest pain or equivalent consistent with cardiac ischemia/myocardial infarction
- ≥ 2mm ST segment elevation in leads V1-V3 in at least two contiguous leads; AND/OR
- ≥ 1mm ST segment elevation in at least two other anatomically contiguous leads; OR
- 12-lead ECG computer interpretations of STEMI and Paramedic agrees

P-A-I-L-S for Reciprocal Changes

References Leads

Some POTENTIAL causes of Axis Deviation

Extreme Right Axis Left Axis Deviation Deviation LEAD I: Positive I FAD I: Negative LEAD aVF: Negative LEAD aVF: Negative • IRRR V Tach Inferior MI Pacing Hyperkalemia Anterolateral MI Left Ventricular Hypertrophy Left Anterior Hemiblock Hyperkalemia (severe) aVF Emphysema WPW (right accessory pathway) Lead Transposition · Tricuspid Atresia (narrowing) -90° Normal variant? IAD -150° >-30° **FXTRFMF AXIS DEVIATION** LEAD 180° RAD NORMAL AXIS +60° +120° LEAD AXIS Right Axis Deviation Normal Axis LEAD I: Negative ▲ aVF LEAD aVF: Positive LEAD I: Positive LEAD aVF: Positive RBBB Normal Axis Lateral Wall MI Normal Variant can be up to · Right Ventricular Overload -30° in some patients

(PE, COPD)

pathway) Ventricular Ectopic Rhythms

· Right Ventricular Hypertrophy

WPW (left accessory

tall & thin adults)

· Normal variant (i.e. children.

A Normal Axis does not indicate the absence of a cardiac event

(i.e. pregnancy, obesity)

Intro

Airway / Breath.

Cardiac / Circula.

LOC

Pain/ Sed./ Nausea

Proced.

CBRNE & Special Event

Cert. Standard

References

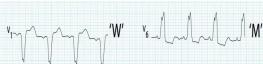
Airway/ Breath. LEFT BUNDLE BRANCH BLOCK – LBBB

- Right ventricle depolarizes before the Left ventricle
- QRS is wide, >0.12 secs due to two R waves
- · QRS is negative in V1
- No Q wave in I, AVL, V5, V6
- Broad monomorphic R waves in lead I and V6 with no Q waves
- Broad monomorphic S waves in lead I, may have small r wave
- Depressed ST segment with T wave inversion in V6









Circula.

LOC

Pain/ Sed./

Nausea

Proced.

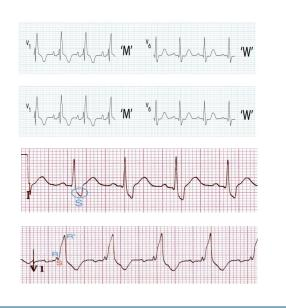
CBRNE & Special Event

Cert. Standard

References

RIGHT BUNDLE BRANCH BLOCK - RBBB

- · Left ventricle depolarizes before the Right ventricle
- Wide QRS >0.12 secs
- Slurred S wave in leads I and V6 (could be various morphology)
- rSR in V1 and qRS in V6



Intro

Airway/ Breath.

Cardiac / Circula.

LOC

Pain/ Sed./ Nausea

Proced.

CBRNE & Special Event

Cert. Standard

References

Airway/ Breath.

Circula.

LOC

Pain/ Sed./ Nausea

Proced.

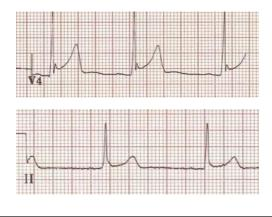
CBRNE & Special Event

Cert. Standard

References

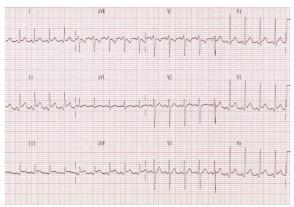
BENIGN EARLY REPOLARIZATION - BER

- ST elevation in many leads (usually 1-2mm in height) but it has a fish hook appearance to it (could be very small)
- Look particularly in leads V2, V3, V4 and V5. The fish hook appearance off the QRS is most noticeable in these leads
- A normal benign variation that has no clinical significance
- It usually occurs in people less than 50 yrs old (if seen in older patient's, investigate for AMI due to the risk factors of that age population)
- Remember the happy, sad, straight face? This is the happy ST elevation
- Signs best seen in V4. It is most noticeable here because the lower V leads focus more on the ventricles than the other leads. The waveforms will look larger = able to pick out anomalies with depolarization and repolarization more easily



PERICARDITIS

- Widespread ST elevation and PR depression through the limb leads and precordial leads
- You may also have reciprocal ST depression and PR elevation in V1 and aVR
- · Normal T wave amplitude
- · ECG changes evolve over time
- Remember the happy, sad, straight face? This is the happy ST elevation



Intro

Airway/ Breath.

Cardiac / Circula.

LOC

Pain/ Sed./ Nausea

Proced.

CBRNE & Special Event

Cert. Standard

References

Airway/ Breath.

Circula.

LOC

Pain/ Sed./ Nausea

Proced.

CBRNE & Special Event

Cert. Standard

References

Destinat. Guide.

LEFT VENTRICULAR HYPERTROPHY - LVH

Left Ventricular Hypertrophy

- Wide QRS in lead I
- Narrow ORS in V6
- Increased R wave in left sided leads (I, aVL, V5-V6)
- Increased S wave in right sided leads (III, aVR, V1-V2)

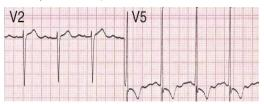
Voltage Criteria:

Precordial Leads

R wave in V5 or V6 + S wave in V1 >35mm

Non-Voltage Criteria:

Left Ventricular Strain Pattern: ST segment depression and T wave inversion in the left-sided leads (leads I, AVL, V5, V6, occasionally inferior leads)



LVH by voltage criteria: S wave in V2 + R wave in V5 > 35 mm



LV strain pattern: ST depression and T wave inversion in the lateral leads

Recognizing Excited Delirium			
6	out of 10 elements present?	nts present? MNEMONIC: Not – A - Crime	
1.	Increased pain tolerance	<u>N:</u>	Naked
2.	Tachypnea	<u>0:</u>	Objects
3.	Sweating	<u>T:</u>	Tough
4.	Agitation	<u>A:</u>	Acute Onset
5.	Tactile hyperthermia	<u>C:</u>	Confused
6.	Police non-compliance	<u>R:</u>	Resistant
7.	Lack of tiring	<u>l:</u>	Incoherent Speech
8.	Unusual superhuman strength	<u>M:</u>	Mental Health
9.	Inappropriate clothing / nudity	<u>E:</u>	Early EMS request
10.	Mirror / glass attraction		

Airway/ Breath.

Cardiac / Circula.

LOC

Pain/ Sed./ Nausea

Proced.

CBRNE & Special Event

Cert. Standard

References

Intro Airway/ Breath. Circula. LOC Pain/ Sed./ Nausea Intentionally Left Blank Proced. **CBRNE &** Special Event Cert. Standard References Destinat.

Destinat. Guide.



Destination Guidelines

BLSPCS & ALSPCS

Field Trauma Triage Standard

Definitions

Airway/ Breath. For the purposes of the Field Trauma Triage Standard:

Regionally Designated Equivalent Hospital

means an appropriately resourced hospital facility as defined by the Regional Trauma Network of Critical Care Services Ontario and included in a local PPS.

Transport Time

Cardiac/ Circula.

Pain/

Sed./

Nausea

Proced.

CBRNE &

Special Event

Cert.

Standard

References

means the time from scene departure to time of arrival at destination.

General Directive

The paramedic shall follow the procedure below when conducting field triage of patients injured by a traumatic mechanism or who show evidence of trauma.

LOC The paramedic shall also

The paramedic shall also use this standard to assess the clinical criteria (i.e. to determine if the patient meets the clinical criteria) as required by the Air Ambulance Utilization Standard.

The paramedic shall consider using the Trauma Termination of Resuscitation (TOR) contained in the *Trauma Cardiac Arrest Medical Directive* as per the ALS PCS.

CACC/ACS may authorize the transport once notified of the patient's need for re-direct or transport under the Field Trauma Triage Standard.

Procedure

The paramedic shall:

- assess the patient to determine if he/she has one or more of the following physiological criteria (Step 1):
 - Patient does not follow commands.
 - b. Systolic blood pressure <90mmHg, or
 - c. Respiratory rate <10 or ≥30 breaths per minute or need for ventilatory support (<20 in infant aged <1 year);
- if the patient meets the physiological criteria listed in paragraph 1 above, AND the land transport time is estimated to be <30 minutes* to a Lead Trauma Hospital (LTH) or regionally designated equivalent hospital, transport the patient directly to the LTH or regionally designated equivalent hospital;
- if the patient does not meet the criteria listed in paragraphs 1 and 2, assess the patient to determine if he/she has one or more of the following anatomical criteria (Step 2):
 - a. Any penetrating injuries to head, neck, torso and extremities proximal to elbow or knee.
 - b. Chest wall instability or deformity (e.g. flail chest),
 - c. Two or more proximal long-bone fractures,
 - d. Crushed, de-gloved, mangled or pulseless extremity,
 - e. Amputation proximal to wrist or ankle,
 - f. Pelvic fractures,
 - g. Open or depressed skull fracture, or
 - h. Paralysis:

Destinat. Guide.

Destination Guidelines Field Trauma Triage Standards

- if the patient meets the anatomical criteria listed in paragraph 3 above and the land transport time is estimated to be <30 minutes* to the LTH or regionally designated equivalent hospital, transport the patient directly to the LTH or regionally designated equivalent hospital;
- if unable to secure the patient's airway or survival to the LTH or regionally designated equivalent hospital is unlikely, transport the patient to the closest emergency department despite paragraphs 2 and 4 above;
- despite paragraph 5 above, transport the patient directly to the LTH or regionally designated equivalent hospital if the patient has a penetrating trauma to the torso or head/neck, and meets ALL of the following:
 - Vital signs absent yet not subject to TOR described in the General Directive above, and
 - and
 b. Land transport to the LTH or regionally designated equivalent hospital is estimated
 to be ≤30 minutes*:
- if the patient does not meet the physiological or anatomical criteria listed above, use the
 following criteria to determine if the patient may require other support services at the
 LTH or regionally designated equivalent hospital as a result of his/her traumatic
 mechanism of injury (Step 3):
 - a. Falls
 - i. Adults: falls >6 metres (one story is equal to 3 metres)
 - ii. Children (age <15): falls ≥3 metres or two to three times the height of the child
 - b. High Risk Auto Crash
 - i. Intrusion ≥0.3 metres occupant site; ≥0.5 metres any site, including the roof
 - ii. Ejection (partial or complete) from automobile
 - iii. Death in the same passenger compartment
 - iv. Vehicle telemetry data consistent with high risk injury (if available)
 - Pedestrian or bicyclist thrown, run over or struck with significant impact (≥30 km/hr) by an automobile
 - d. Motorcycle crash >30 km/hr;
- 8. if the patient meets the mechanism of injury criteria listed in paragraph 7 above, AND the land transport time is estimated to be <30 minutes * to a LTH or regionally designated equivalent hospital, determine the need for patient transport to the LTH or regionally designated equivalent hospital;</p>
- in conjunction with the physiological, anatomical, and mechanism of injury criteria listed above, consider the following special criteria (Step 4):
 - a. Age
 - Risk of injury/death increases after age 55
 - ii. SBP <110 may represent shock after age 65
 - Anticoagulation and bleeding disorders
 - c. Burns
 - i. With trauma mechanism: triage to LTH
 - d. Pregnancy >20 weeks; and
- 10. if the patient meets any of the special criteria listed above, AND the land transport time is estimated to be <30 minutes* to a LTH or regionally designated equivalent hospital, determine the need for patient transport to the LTH or regionally designated equivalent hospital.</p>

*Note: The 30 minute transport time may be amended to up to 60 minutes as per an ambulance service PPS, but may not exceed 60 minutes.

Intro

Airway/ Breath.

Cardiac /

LOC

Pain/ Sed./ Nausea

Proced.

CBRNE & Special Event

Cert. Standard

References

Destinat.

Field Trauma Triage Prompt Card

This prompt card provides a quick reference of the Field Trauma Triage Standard contained in the Basic Life Support Patient Care Standards (BLS PCS), Please refer to the BLS PCS for the full standard.

Airway/ Breath.

Cardiac / Circula.

LOC

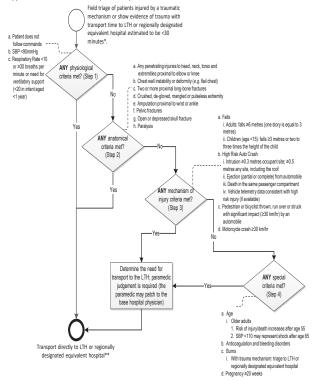
Pain/ Sed./ Nausea

Proced.

CBRNE & Special Event

Cert. Standard

References

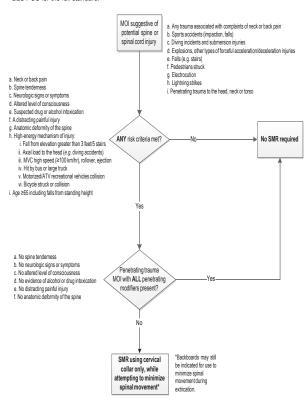


^{*} The 30 minute transport time may be amended to up to 60 minutes as per an ambulance service PPS, but may not exceed 60 minutes.

^{**}If unable to secure the patient's airway or survival to the LTH or regionally designated equivalent hospital is unlikely, transport the patient to the closest ED (unless patient has penetrating trauma to the torso or head/neck). Consider the Trauma TOR as per the ALS PCS.

Spinal Motion Restriction (SMR) Standard

This prompt card provides a quick reference of the Spinal Motion Restriction (SMR) Standard contained in the Basic Life Support Patient Care Standards (BLS PCS). Please refer to the BLS PCS for the full standard.



Intro

Airway/ Breath.

Cardiac/

LOC

Pain/ Sed./ Nausea

Proced.

CBRNE & Special Event

Cert. Standard

References

Destinat.

Air Ambulance Utilization Standard

Airway / Breath.

General Directive

Requests for an on-scene air ambulance response should meet at least one of the bulleted operational criteria PLUS one of the clinical criteria (e.g. known clinical criteria as listed in the Field Trauma Triage Standard or from the bulleted list of medical or obstetrical criteria listed below).

Cardiac/ Circula.

Procedure

The paramedic shall:

LOC

Pain/

Sed./

Nausea

Proced.

CBRNE &

Special

Event

- 1. assess the scene response to meet one or more of the following operational criteria:
 - a. The land ambulance is estimated to require more than 30 minutes to reach the scene and the air ambulance can reach the scene quicker.
 - b. The land ambulance is estimated to require more than 30 minutes to travel from the scene to the closest appropriate hospital* and the air ambulance helicopter can reach the scene and transport the patient to the closest appropriate hospital* quicker than the land ambulance
 - c. The estimated response for both land and air is estimated to be greater than 30 minutes, but approximately equal, and the patient needs care which cannot be provided by the responding land ambulance.
 - d. There are multiple patients who meet the clinical criteria and the local land ambulance resources are already being fully utilized.
- 2. if the scene response meets the requirements of paragraph 1 above, assess the patient to determine if he/she meets one or more of the following clinical criteria:
 - a. Patients meeting the criteria listed in the Field Trauma Triage Standard.
 - b. Patients meeting one or more of the following:

i. Medical:

- 1. Shock, especially hypotension with altered mentation (e.g. suspected aortic aneurysm rupture, massive gastrointestinal bleed. severe sepsis, anaphylaxis, cardiogenic shock, etc.)
- 2. Acute stroke with a clearly determined time of onset or last known to be normal <6.0 hours
- 3. Altered level of consciousness (GCS <10)
- 4. Acute respiratory failure or distress
- 5. Suspected STEMI or potentially lethal dysrhythmia
- 6. Resuscitation from respiratory or cardiac arrest
- 7. Status epilepticus
- 8. Unstable airway or partial airway obstruction

Cert. Standard

ii. Obstetrical:

- Active labour with abnormal presentation (i.e. shoulder, breech or limb)
- 2. Multiple gestation and active labour
- 3. Umbilical cord prolapse
- Significant vaginal bleeding (suspected placental abruption or placenta previa or ectopic pregnancy);
- in conjunction with the ACO, assess if an on-scene air ambulance helicopter is appropriate, based on:
 - a. the perceived severity of the reported injuries and without confirmation that the clinical criteria have been met, or
 - the patient cannot reasonably be reached by land ambulance (e.g. sites without road access such as islands; geographically isolated places, etc.);
- if the requirements listed in paragraph 2 or 3 above are met, request an on-scene air ambulance helicopter response:
 - a. Provide the ACO with the information set out in operational and clinical criteria above. In order for the ACO to determine if an air ambulance response and transport will be quicker than land ambulance, the paramedic will provide the ACO with the estimated time to prepare the patient for transport, identify separately any time required for patient extrication, provide the estimated land ambulance driving time to the closest appropriate hospital and any additional information as required.
 - b. The paramedics shall not delay patient transport by waiting for the air ambulance helicopter, unless the air ambulance helicopter can be seen on its final approach to the scene. If the air ambulance helicopter is en route but not on final approach to the scene, and the land paramedics have the patient in their ambulance, then the land ambulance will proceed to the closest local hospital with an emergency department. The air ambulance helicopter will proceed to that local hospital and, if appropriate, assist hospital procent propare the patient for rapid evacuation.
 - while en route to the local hospital, paramedics may rendezvous with the air ambulance helicopter if:
 - the air ambulance helicopter is able to land along the direct route of the land ambulance; and
 - ii. it would result in a significant reduction in transport time to the most appropriate hospital.
- if the call's circumstances and patient(s) fail to meet the criteria set out in this standard and an air ambulance helicopter is known to be responding based on the merits of the initial request for ambulance service, contact the CACC/ACS and advise that an on-scene air ambulance helicopter response is not required and why it is not required.

Airway/ Breath.

Cardiac / Circula.

LOC

Pain/ Sed./ Nausea

Proced.

CBRNE & Special Event

Cert. Standard

Airway/ Breath.

Guideline

Air Ambulance Helicopter Landing Site Safety and Coordination

Upon confirmation that the air ambulance helicopter is responding, the paramedic shall follow the guidelines set out by the Ornge Aviation Safety Department, which can be found on Ornge's "Aircraft Safety" website at: https://www.ornge.ca/aircraft-safety.

Cardiac/ Circula.

Other Use of Air Ambulance Helicopter

- Air ambulance helicopters are not permitted to respond to night calls which require landing at a site other than night licensed airports, helipads or night approved remote landing sites.
- Air ambulance helicopters are not permitted to conduct search and rescue calls.
- In cases where a land ambulance can reach the patient(s) and an on-scene response by air ambulance helicopter is appropriate, the ACO will assign a land ambulance and continue the land response until the flight crew requests that the land ambulance be cancelled.
- In cases where a land ambulance arrives on-scene prior to the air ambulance helicopter, paramedics shall inform the CACC/ACS as clinical events occur.

LOC

Pain/ Sed./ Nausea

Proced.

CBRNE & Special Event

Cert. Standard

Intentionally Left Blank

Intro

Airway/ Breath.

Cardiac / Circula.

LOC

Pain/ Sed./ Nausea

Proced.

CBRNE & Special Event

Cert. Standard

Acute Stroke Bypass Prompt Card

Airway/ Breath.

Paramedic Prompt Card for Acute Stroke Bypass Protocol

This prompt card provides a quick reference of the Acute Stroke Protocol contained in the Basic Life Support Patient Care Standards (BLS PCS). Please refer to the BLS PCS for the full protocol.

Cardiac/ Circula.

Indications under the Acute Stroke Protocol

Redirect or transport to the closest or most appropriate Designated Stroke Centre* will be considered for patients who meet ALL of the following:

LOC

- Present with a new onset of at least one of the following symptoms suggestive of the onset of an
 acute stroke:
 - a. Unilateral arm/leg weakness or drift.
 - Slurred speech or inappropriate words or mute.
 - c. Unilateral facial droop.

Can be transported to arrive at a Designated Stroke Centre within 6 hours of a clearly determined time of symptom onset or the time the patient was last seen in a usual state of health.

Pain/ Sed./ Nausea

*A Designated Stroke Center is a Regional Stroke Centre, District Stroke Centre or a Telestroke Centre regardless of EVT capability.

Contraindications under the Acute Stroke Protocol

Proced.

Event

ANY of the following exclude a patient from being transported under the Acute Stroke Protocol:

- CTAS Level 1 and/or uncorrected airway, breathing or circulatory problem.
- 2. Symptoms of the stroke resolved prior to paramedic arrival or assessment**.
- Blood sugar <3 mmol/L***.
- 4. Seizure at onset of symptoms or observed by paramedics.
- CBRNE & 5. Glasgow Coma Scale <10.

 Special 6. Terminally ill or palliative

to a Designated Stroke Centre.

- Terminally ill or palliative care patient.
- Duration of out of hospital transport will exceed two hours.

Cert. Standard

*** If symptoms persist after correction of blood glucose level, the patient is not contraindicated.

CACC/ACS will authorize the transport once notified of the patient's need for redirect or transport under the Acute Stroke Protocol.

**Patients whose symptoms improve significantly or resolve during transport will continue to be transported

STEMI Bypass Prompt Card

Paramedic Prompt Card for STEMI Hospital Bypass Protocol

Airway / Breath.

This prompt card provides a quick reference of the STEMI Hospital Bypass Protocol contained in the Basic Life Support Patient Care Standards (BLS PCS). Please refer to the BLS PCS for the full protocol.

Cardiac / Circula.

Indications under the STEMI Hospital Bypass Protocol

Transport to a PCI centre will be considered for patients who meet ALL of the following:

- ≥18 years of age.
- Chest pain or equivalent consistent with cardiac ischemia/mvocardial infarction.
- 3. Time from onset of current episode of pain <12 hours.
- 12-lead ECG indicates an acute AMI/STEMI*:
 - At least 2 mm ST-elevation in leads V1-V3 in at least two contiguous leads: AND/OR At least 1 mm ST-elevation in at least two other anatomically contiguous leads; OR
 - 12-lead ECG computer interpretation of STEMI and paramedic agrees.

*Once activated, continue to follow the STEMI Hospital Bypass Protocol even if the ECG normalizes.

Pain/ Sed./ Nausea

LOC

Contraindications under the STEMI Hospital Bypass Protocol

ANY of the following exclude a patient from being transported under the STEMI Hospital Bypass Protocol:

Proced.

CBRNE &

Special

Event

- 1. CTAS 1 and the paramedic is unable to secure patient's airway or ventilate.
- 2. 12-lead ECG is consistent with a LBBB, ventricular paced rhythm, or any other STEMI imitator.
- Transport to a PCI centre ≥60 minutes from patient contact.**
- Patient is experiencing a complication requiring PCP diversion:**
 - Moderate to severe respiratory distress or use of CPAP.
 - b. Hemodynamic instability or symptomatic SBP <90 mmHg at any point.
 - c. VSA without ROSC.
- 5. Patient is experiencing a complication requiring ACP diversion:**
 - Ventilation inadequate despite assistance.
 - b. Hemodynamic instability unresponsive/not amenable to ACP treatment/management.
 - VSA without ROSC.

Cert Standard

**The interventional cardiology program may still permit the transport to the PCI centre.

CACC/ACS will authorize the transport once notified of the patient's need for bypass under the STEMI Hospital Bypass Protocol.

References

Paramedic Sepsis Notification Card

known immunocompromised OR SUSPICION OF INFECTION and cellulitis, etc... (not a complete list)

 transplant patient active chemo

HIV, etc... (not a complete list)

 recent post-op urinary tract

pneumonia

Airway/ Breath.

Cardiac/ Circula.

LOC

Pain/ Sed./ Nausea

Proced.

CBRNE & Special Event

Cert. Standard

References

identify the following: Minimize time on scene, and notify receiving hospital if you CURRENT INFECTION CRITERIA 1

RPPEO Sepsis Notification Tool

temperature > 38.3°C History of fever, or present

CRITERIA 3

or more of Signs of hypoperfusion, 2

• HR ≥ 100 • SBP < 90

• RR <u>></u> 24

CRITERIA 2

antibiotics administration associated with promp recognition and early decrease in mortality have demonstrated

Did you know? Studies

Altered LOA/LOC, etc... Use SBAR(R)! septic patient of suspected

REMEMBER: Decreased time to antibiotics is the goall

NOTIFY HOSPITAL



REGIONAL PARAMEDIC PROGRAM SBARR

Intro

Don't forget:	reason for patch!	Airway/ Breath.
Date: Time : Paramedic #: Pt Age: Sex: M F Weight: History: History:		Cardiac Circula.
Past Med History:	BP:/ HR: RR:Background	LOC
Medications: Allergies: Physical Examination:	Sat.: GCS: Temp: BS: Skin:	Pain/ Sed./ Nausea
Assessment of patient/situation & Treatment(s) provided by Paramedic and Response:		Proced.
Physician Orders: Recommen	dations / Requests	CBRNE & Special Event
Receiving Hospital: ETA MD Name (Print) MD # MD Signature	Readback	Cert. Standard
ed: June 15 2009		

Airway/ Breath.

Cardiac/ Circula.

LOC

Pain/ Sed./ Nausea

Proced.

CBRNE & Special Event

Cert. Standard

References

Intentionally Left Blank

Intentionally Left Blank

Intro

Airway/ Breath.

Cardiac / Circula.

LOC

Pain/ Sed./ Nausea

Proced.

CBRNE & Special Event

Cert. Standard

References



Medication Safety Starts with You

When you see the "5Rs" symbol throughout this guidebook, it is a reminder to always confirm:

- **O** RIGHT PATIENT
 - **O** RIGHT DRUG
 - **O** RIGHT DOSE
 - **O** RIGHT ROUTE
 - **O** RIGHT TIME

